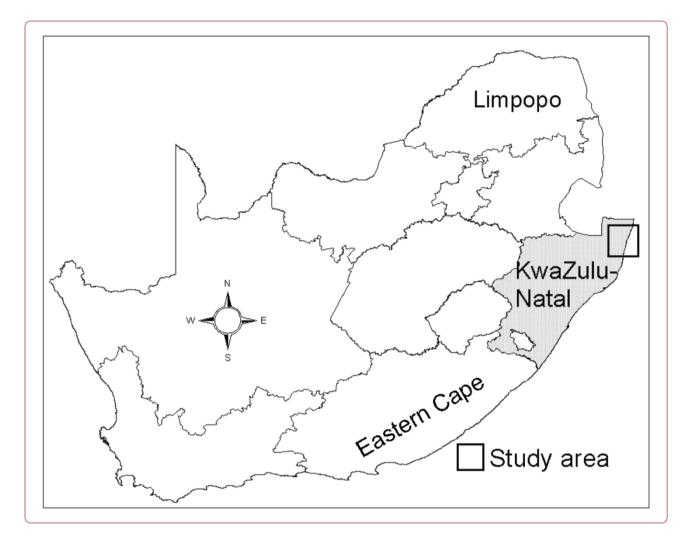


JOURNAL OF ETHNOBIOLOGY AND ETHNOMEDICINE



Medicinal plants used for the treatment of various skin disorders by a rural community in northern Maputaland, South Africa

De Wet *et al*.







Open Access

Medicinal plants used for the treatment of various skin disorders by a rural community in northern Maputaland, South Africa

Helene De Wet^{1*}, Sibongile Nciki¹ and Sandy F van Vuuren²

Abstract

Background: Skin diseases have been of major concern recently due to their association with the Human Immunodeficiency Virus and Acquired Immunity Deficiency Syndrome (HIV/AIDS). The study area (northern Maputaland) has the highest HIV infection rate in South Africa, which made them more prone to a wide range of skin conditions. Fungal infections due to the hot climate and overcrowding households are common in this area, as well as burn accidents due to the use of wood as the major fuel for cooking. It is known that the lay people in this area depend on medicinal plants for their primary health care. However no survey has been done in northern Maputaland to document the medicinal plants used to treat various skin disorder.

Methods: Interviews were undertaken at 80 homesteads, using structured questionnaires. The focus was on plants used for dermatological conditions and information regarding vernacular plant names, plant parts used, preparation (independently and in various combinations) and application was collected.

Results: A total of 87 lay people, both male (22%) and female (78%) were interviewed on their knowledge of medicinal plants used to treat disorders of the skin. Forty-seven plant species from 35 families were recorded in the present survey for the treatment of 11 different skin disorders including abscesses, acne, burns, boils, incisions, ringworm, rashes, shingles, sores, wounds and warts. When searching the most frequently used scientific databases (ScienceDirect, Scopus and Pubmed), nine plant species (*Acacia burkei, Brachylaena discolor, Ozoroa engleri, Parinari capensis,* subsp. *capensis, Portulacaria afra, Sida pseudocordifolia, Solanum rigescens, Strychnos madagascariensis* and *Drimia delagoensis*) were found to be recorded for the first time globally as a treatment for skin disorders. Fourteen plant combinations were used. Surprisingly, the application of enema's was frequently mentioned.

Conclusions: The preference of traditional medicine over allopathic medicine by most of the interviewees strengthens previous studies on the importance that traditional medicine can have in the primary health care system in this rural community. Studies to validate the potential of these plants independently and in their various combinations is underway to provide insight into the anti-infective role of each plant.

Keywords: Medicinal plants, Skin disorders, Lay people, Northern Maputaland, South Africa

* Correspondence: deweth@unizulu.ac.za

¹Department of Botany, University of Zululand, Private Bag X1001, KwaDlangezwa 3886, South Africa

Full list of author information is available at the end of the article



© 2013 De Wet et al.; licensee BioMed Central Ltd. This is an Open Access article distributed under the terms of the Creative Commons Attribution License (http://creativecommons.org/licenses/by/2.0), which permits unrestricted use, distribution, and reproduction in any medium, provided the original work is properly cited.

Background

Skin diseases occur worldwide and amount to approximately 34% of all occupational diseases encountered [1]. They affect people of all ages from neonates to the elderly and constitute one of the five reasons for medical consultation. Skin diseases have been of major concern recently due to their association with the Human Immunodeficiency Virus and Acquired Immunity Deficiency Syndrome (HIV/AIDS) [2]. Tschachler et al. [3] stated that more than 90% of HIV infected individuals develop skin and mucosal complications at some stage during the disease. Skin ailments present a major health burden in both developed and undeveloped countries. For example, in the United States, skin infections caused by methicillin-resistant Staphylococcus aureus (MRSA) result in approximately 126 000 hospitalizations while invasive MRSA results in approximately 94 360 infections and 18 650 deaths each year, a rate which exceeds that of AIDS [4]. According to the World Health Organization (WHO) [5], burns have also been a serious public health problem due to the global increase in burn mortality rates. In South Africa, over 19 500 fire-related deaths are reported annually and they rank among the 15 leading causes of death in children and young adults between the age of 5-29 years. Burn victims are also susceptible to serious and often fatal Pseudomonas aeruginosa infections [6]. Socio-economic environments such as household overcrowding play an enormous part in the spread of skin infections [7]. Furthermore, hot and humid climatic conditions exacerbate skin infections. These factors are particularly problematic in Sub-Saharan Africa where it was found that over 78 million people were infected with Tinea capitis (a superficial skin infection affecting the scalp) [8]. Although mortality rates for skin diseases are relatively low, they impact significantly on the quality of life and are often persistent and are difficult to treat.

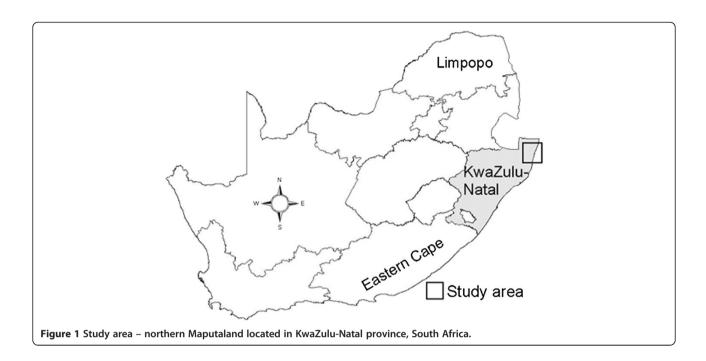
Traditional medicinal resources, especially plants have been found to play a major role in managing skin disorders [1]. They have been employed in the treatment of skin ailments in many countries around the world where they contribute significantly in the primary health care of the population [1,4,9-13]. In South Africa, the majority of people especially in rural communities still depend, to a large extent, on medicinal plants to treat skin disorders [14-20]. This is not surprising, as South Africa is home to over 24, 000 higher plants species with approximately 3000 plant species been recorded by various cultural groups as part of their materia medica [21]. Furthermore, the use of medicinal plants to treat dermatological conditions is extensive. This was observed in a recent review whereby more than a hundred plant species were identified (from readily available literature) as being of importance when considering the traditional medicinal plant use in southern Africa to treat skin diseases [14]. Follow-up research on other traditional uses of medicinal plants, such as for the treatment of stomach ailments, sexually transmitted infections (STIs), respiratory complaints etc. have been given sufficient attention, but still lacking is attention given to the ethnobotanical plant use for skin diseases in remote geographical areas, such as that of northern Maputaland. Previously, two separate surveys on Khoi-San medicinal plant uses (Northern Cape Province and south eastern Karoo) recorded 18 plants species which are used to treat skin problems [15,22]. Another two surveys done in the Western Cape Province documented 57 plant species used by the "coloured" (mixed- race) people for the treatment of skin problems and the Bapedi traditional healers (Limpopo Province) used two exotic plants species to treat wounds [16,23,24]. Two ethnobotanical surveys done in the Eastern Province documented eight plant species for treating skin problems by the Xhosa people [17,20].

The aim of the present study was to collect ethnomedicinal knowledge from lay people in northern Maputaland for the application of medicinal plants as a treatment for skin disorders. This is the first survey done in this region which specifically focuses on dermatological ailments.

Method

Study area

The study area is located in the north eastern part of KwaZulu-Natal Province (Maputaland), South Africa (Figure 1). The area is situated between 32°22' and 32° 52' latitudes and 27°15' and 27°30' longitudes and has a surface area of 3631 km². The area experiences hot summers and comparatively mild winters with a mean annual temperature of 22°C. The hottest month is January with a mean temperature of 39.5°C. The region has dry winter months with a mean annual summer rainfall between 500 mm to 750 mm. The study area involved four regions (Mabibi, Mbazwana, Mseleni and Tshongwe) which primarily (99%) consists of informal settlements [25]. These regions belong to the Umhlabuyalingana local municipality, one of five municipalities that constitute the Umkhanyakude District. Each of the four selected regions is dominated by a different vegetation type, namely: the Maputaland Wooded Grassland (Mbazwana), Maputaland Coastal Belt (Mseleni), the Northern Coastal Forest (Mabibi) and the Tembe Bushveld Type (Tshongwe) [26]. The area consists of approximately 163 694 people and 27 006 households, which are predominantly isiZulu speaking people [25]. This area is regarded as one of the poorest regions in South Africa with 47% of the population having no formal income [25]. The region also lacks proper infrastructure



such as electricity, clean water and sanitation facilities. Wood is the major fuel used for cooking (83.3%) followed by paraffin (7%) and gas (6%) [25].

Ethnobotanical survey

The survey was carried out during June-July 2012. Ethical clearance (S378/08) was obtained from the University of Zululand's Ethical Committee before the onset of the survey. A total of 80 homesteads were visited, 20 per region. The visited homesteads were identified by convenience sampling and people were interviewed using a structured questionnaire. Household residents were approached and the objective of the study was explained in isiZulu. A form of consent was signed prior to the interview. The questionnaire was designed to obtain information about the locality; socio-demographic details (age, gender and educational background); type (s) of skin disorders treated by the plants, vernacular names of plants mentioned, parts used, method of preparation, dosage forms and method of administration. The focus of the survey was to determine which plants that are growing in and around homesteads are used to treat skin disorders. Plant species recorded in the survey were collected and the voucher specimens have been deposited in the herbarium of the Department of Botany, University of Zululand, South Africa. Identities of plants sampled were authenticated by Dr THC Mostert from the University of Zululand and Mr M Ngwenya from the South African National Biodiversity Institute KwaZulu-Natal Herbarium.

Results and discussion

Socio-demographic information

A total of 87 lay people both male (22%) and female (78%) were interviewed on their knowledge of medicinal plants used to treat any disorders of the skin. Not many men are living at the homesteads as they are employed elsewhere in the country, thus explaining the predominantly female to male gender ratio interviewed. The interviewees' age ranged between 14 and 88 years with the average age of 59. The sample for this survey is thus a reasonable represented age sample of the population in the study area, of which 53% is in the age bracket between 14-65 years (41% < 14 yrs and 6% > 65yrs) [25]. The level of education within the population is related to the prevailing poor socio-economic conditions with only 2% obtaining a tertiary education, 18% no formal education and 57% having not completed a grade 12 certificate (equivalent to a secondary school education) [25]. About 45% of the respondents in this survey have no formal education. The majority of the respondents (47%) claimed to obtain their ethnobotanical knowledge from their parents, 39% from their grandparents (of which some were traditional healers) and the remainder of the knowledge was obtained from neighbours, relatives, and friends. Irrespective of where the traditional knowledge came from, the important fact was that most of the lay people who had knowledge claimed to pass it on to the younger generation both orally and practically. Children observe the process of collecting and preparing the herbals. This corresponds with previous surveys

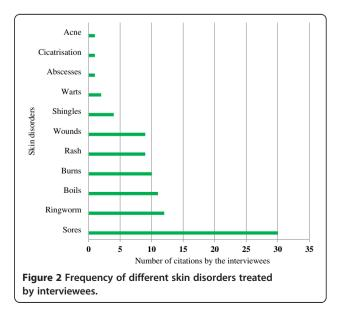
done in the same area on the use of medicinal plants [27-29]. It seems that Zulu indigenous medicinal plant knowledge in rural areas is not declining as found in some other African countries like Ethiopia [30]. Although Cunningham [31] and Botha [32] stated that African medicinal plant practices are a highly specialised field, practiced only by herbalists and diviners, recent studies contradict this. More recently, it has been found that lay people not only practise local traditional medicinal treatment regimens, but also have good knowledge about medicinal plants [33-35]. This is true, especially for women in rural communities, who have had to cope daily with common diseases in the family.

Plants mentioned to treat skin disorders

Forty-seven plant species were recorded in the present survey for the treatment of 11 different skin disorders (Additional file 1: Table S1). These disorders include abscesses, acne, burns, boils, incisions, ringworm, rashes, shingles, sores, wounds and warts. The 47 plant species belongs to 35 families, with Fabaceae (sensu lato) (eight species) being the most frequently represented family, followed by Asteraceae and Solanaceae (three species each), Anacardiaceae (two species) and the remainder, had one species each. Plant species from the family Fabaceae (sensu lato) are well known world-wide for the treatment of wounds [36-38]. The following nine plant species have been recorded for the first time globally for the use to treat skin disorders; Acacia burkei, Brachylaena discolor, Ozoroa engleri, Parinari capensis, subsp. capensis, Portulacaria afra, Sida pseudocordifolia, Solanum rigescens, Strychnos madagascrariensis and Drimia delagoensis. Although A. burkei, B. discolor, O. engleri, P. capensis, P. afra, S. madagascariensis and D. *delagoensis* have been recorded for other medicinal uses; S. pseudocordifolia and S. rigescens have no other documented medicinal uses. The indigenous herb Senecio serratuloides was by far the most frequently used species by the interviewees to treat skin disorders (17 interviewees). This is a well recorded medicinal plant in South Africa for the treatment of various skin disorders and wounds [21,29,39,40]. The second most mentioned species was the indigenous tree Tabernaemontana elegans (seven interviewees), followed by Sclerocarya birrea and S. madagscariensis (five interviewees), and Dialium schlechteri (four interviewees) (Additional file 1: Table S1). Hutchings et al. [18] has done an extensive inventory on Zulu medicinal plants and recorded uses for 1032 plant species, of which 190 species are used to treat various skin disorders. Only 19 plant species in the present survey correspond with Hutchings's 190 plant species recorded. This low correlation of plant species is possibly because the research undertaken by Hutchings et al. [18] gained most of the information from literature and interviews with *nyangas* (Zulu herbal doctor's), whereas this study focused on knowledge from the lay people. Furthermore, the remote areas in northern Maputaland (present study) were not the focus of Hutchings's previous work [18]. This low correlation of plant use for skin diseases stresses the wealth of unrecorded indigenous knowledge still obtainable in rural communities, specifically in the Maputaland area.

The present study is one of four surveys done in the same geographical area to document plants used by lay people for treating various infections. The first survey revealed 23 plant species which are used to treat diarrhoea [27], the second survey documented 33 plants species used for the treatment of respiratory infections [28] and the third survey documented 33 plant species for the treatment of STIs [29]. Three indigenous trees (S. birrea, S. cordatum and T. sericea) currently recorded in the present study are used by the lay people in this area to treat the symptoms of all three diseases (diarrhoea, STIs and respiratory infections), as well as being used for skin conditions. The pharmacological actions of these three trees have been previously investigated and various active compounds have shown antimicrobial and anti-inflammatory activities [21]. As sores were the most frequently treated skin condition (Figure 2), the antimicrobial and anti-inflammatory compounds may play a significant role in the healing process.

The plant species mentioned in Additional file 1: Table S1 were not only used independently, but also in various combinations. Fourteen plant species combinations were noted (Table 1). Different combinations were used, ranging from two plants in a combination (nine interviewees), five plants (two interviewees) and even six plants combined (two interviewees). Sores were mostly



| Plant species use in combination | Parts used | Skin disorder treated |
|---|---|--------------------------|
| C. kirkii + S. serratuloides + R. multifidus + F. sur + E. elephantina + S. pirie + D. delagoensis | Root + leaves + whole plant + bark + bulb | Sores |
| A. burkei + O. engleri + S. birrea + S. cordatum + T. elegans + L. javanica | Bark + leaves | Sores |
| B. discolor + E. tirucalli + H. hemerocallidea + O. engleri + S. serratuloides | Stem with leaves (twigs) + modified stem + corm + bark + leaves | Sores |
| C. kirkii + E. elephantina + S. pirie + R. multifidus + D. delagoensis | Roots + bark + whole plant + bulb | Shingles |
| A. burkei + K. africana | Bark | Ringworm |
| B. pilosa + S. pseudocordifolia | Leaves + whole plant | Ringworm |
| C. inerme + D. cinerea | Stem with leaves | Acne |
| H. hemerocallidea + L. revoluta | Corm + bulb | Ringworm |
| H. hemerocallidea + S. rigescens | Corm + fruit | Boils |
| B. pinnata + S. serratuloides | Leaves | Shingles |
| S. birrea + S. cordatum | Bark | Burns |
| S. brachypetala + S. birrea | Bark | Sores |
| S. serratuloides + D. delagoensis | Leaves + bulb | Rash |
| S. madagascariensis + S. spinosa | Leaves + fruit sap | Sores |

Table 1 Plant combinations used to treat skin disorders by lay people in northern Maputaland

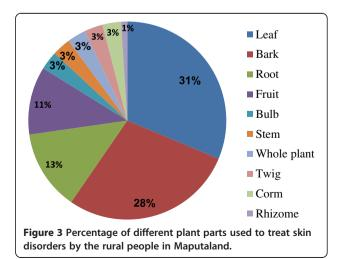
treated by these combinations. A survey done in India also revealed quite a few plant combinations for the treatment of wounds [41]. For example, a 12 plant combination is used externally to treat gangrene of wounds. In the present survey, *Senecio serratuloides* was used in four of the 14 plant species combinations. One of the vernacular names of *S. serratuloides* is "two day plant", meaning it takes only two days for a wound or infection to be cured when this species is used [42]. This might explain its preferential use in combination. Furthermore, preference might be given to this species due to local availability as it is widely distributed in the study area.

Rural dwellers in the study area had showed comprehensive knowledge in the use of plant combinations to treat symptoms of different infections [27-29]. Using plants is a holistic approach to treat ailments and the synergy of plant combinations can have an even greater effect on treating infectious diseases. Some of the plants mentioned in this survey have shown many pharmacological properties which include antibacterial, antifungal, antiviral, anti-inflammatory, anti-oxidant, analgesic and astringent properties to mention a few [43-46]. These various different pharmacological actions of plants can validate the efficacy of poly-herbal usage by lay people to relieve a variety of symptoms (i.e. inflammation, infection, irritation etc.) associated with skin diseases.

Plant parts used, preparation and administration methods

Figure 3 shows that leaves (31%) were the preferable plant part used to treat skin infections with bark a close

second place (28%). In most other ethnobotanical studies where plants are used to treat various skin disorders, the leaves are also the preferable plant part used [11,13,14,37]. It was also noted in some cases, that different parts of the same plant species (either leaves or bark) could be used e.g. *S. madagascariensis* and *Z. mucronata* and bark or fruit in the case of *K africana* to treat ringworm. The recorded plant species were prepared in a variety of ways (Additional file 1: Table S1). The plant materials were used either fresh or dry in decoctions, macerations, pastes or powders. Administration of the different plant parts were mostly applied topically as a paste, powder, sap or latex on the affected



skin area, followed by decoctions that were taken orally. Children's dosages were usually less than those of adults. Baths were a popular way of treating rashes or itchy skin problems and steaming was used for acne. The most common treatments in other similar surveys are the use of decoctions as a wash, followed by application of pastes on affected areas [11,13,47]. In a recent review [14] on South African plants used for dermatological purposes, many of the applications (taken from the readily available ethnobotanical literature) were unspecified. Furthermore, the use of enemas has not been previously documented. In this survey, enemas are regularly used for the treatment of sores (Additional file 1: Table S1). The explanation given by the interviewees is that they believe the cause of the sores comes from inside the body and by inserting enemas; they are killing the root of the problem. Enemas are mostly taken simultaneously with decoctions for the same reason, to clean the body from the inside.

Skin disorders treated by medicinal plants

The interviewees mentioned 11 different skin diseases which are treated with different plant-based medication (Figure 2). Sores (30 interviewees) are by far the most recorded skin problem treated; followed by ringworm infections (12 interviewees), boils (11 interviewees), burns (10 interviewees), wounds (nine interviewees) and rashes (nine interviewees). The skin diseases reported in the present study correspond with a similar study done by Njoroge and Bussmann [48] in Kenya, where sores are also the most frequently treated skin disease. The causes of these sores can be numerous. People with AIDS are easy susceptible to various skin disorders, bacterial infections (pyoderma) or tropical ulcers. These causes are common in developing countries, where living conditions are poor. Firstly, the HIV infection rate in the study area was estimated to be 15.21% of the population in 2007 [25]. This is 4.4% higher than the average South African HIV infection rate [25]. A recent study by De Wet et al. [29] in this area, also documented a high medicinal plant usage to treat various STIs, which probably can relate to the high treatment of sores in the present study. Secondly, high humidity, heat and lack of sanitation in this area are associated with an increased risk of fungal and bacterial skin infections. These conditions often exacerbate microbial infections of the skin, especially those caused by Group A Streptococci or Staphylococcus aureus infections [7]. Thirdly, is the frequency of particular infections associated with climate and socioeconomic factors.

Tropical ulcers are mainly seen in Africa, India, and the western Pacific. These ulcers are usually caused by a combination of bacteria and/or unidentified spirochetes and are associated with poor living conditions and exposure to stagnant water and mud [7]. Ringworm can also be

expected, because of climatic conditions and overcrowding. It is mostly caused by Tinea capitis a common contagious fungal infection which can spread extensively in homes and schools. In many parts of Africa more than 30% of children in primary schools are affected [7,48]. A recent survey done in the north eastern state of India revealed that 46 plant species are used exclusively to treat various dermatophytes, including ringworm [9]. None of the plant species mentioned in this study for the treatment of ringworm correspond with the ones used in India, although the two surveys shared the genus Solanum. Two other common skin treatments are burns and wounds which are likely to happen in rural communities where wood, paraffin, gas and candles are mostly used as fuel for cooking (83.3%) and light [25]. A study done on burn cases treated at the Ngwelezana Hospital Burns Unit in northern KwaZulu-Natal, shows that children under the age of 12 made up 69.5% of all admissions [49]. Most of their burns were caused by hot water and food. Direct flame burns accounted for 19.6% of the patients treated [49]. Most of the recorded wound treatments in the present study were for new wounds, inflicted during wood collecting and cultivation of the fields (home-gardens). The remedies were mostly used to stop the flow of blood, cleansing of the wounds and as dressings for burns and wounds. Various other studies globally have also reported plant remedies for the treatment of wounds [10,11,36,41,50]. Another skin disease mentioned in the present survey was shingles, which is rarely mentioned in other ethnobotanical surveys. Possibly, shingles caused by the Herpes zoster virus (characterized by a painful skin rash with blisters) is not known by rural communities and may be more often classified as rashes or sores. Shingles and other rashes are very common in immuno-compromised individuals with HIV/ AIDS, which as previously mentioned, is very high in the study area.

The use of traditional medicine versus western medicine

Although 91.6% of the population in the study area have access to health facilities (two hospitals and 17 clinics) [25], the majority of the interviewees preferred the use of medicinal plants for the treatment of skin disorders. Various explanations were given (medicinal plants are effective, cheap, readily available and used for cultural reasons), some of which are similar to those previously mentioned in surveys done in this region [27-29]. Apart from these reasons, interviewees believed that some of the skin diseases such as acne, warts and shingles cannot be treated with western medicine. Some interviewees who suffered from acne and warts were apparently not healed by western practitioners, but after using traditional medicinal plants e.g. C. inerme, D. cinerea, S. incanum and S. spinosa (Additional file 1: Table S1), they were seemingly cured. Some western practitioners

in this area recommended the use of traditional medicine as a first line of treatment and should this prove ineffective, proceed to clinics or hospitals. Twenty nine of the interviewees claimed to use both traditional and western medicine in combination. This tendency also occurs in other cultures (Chinese, Indian etc.) where traditional and western medicine occurs side by side in a complementary way [51-53]. The former is being used to treat self-terminating or chronic conditions and the latter to treat more serious and acute conditions [54]. Ten of the interviewees do not use any traditional medicine, mostly because of religious beliefs. This was also reported in a previous survey in this region [28]. Another reason for not always using traditional medicine was the negative associations with taste.

Conclusions

The rural people of Maputaland, South Africa make use of at least 50 remedies deriving from 47 plant species for the treatment of skin and soft tissue disorders, clearly indicating the importance the local people have for medicinal plants. Senecio serratuloides was the most frequently used plant species by the rural dwellers to treat general sores and burns. The curative properties of S. serratuloides are well known in the Zulu materia *medica*, which explains its high usage. The contribution of new ethnobotanical knowledge is reflected by the fact that nine plant species were documented for the first time to treat skin diseases (A. burkei, B. discolor, O. engleri, P. capensis, subsp. capensis, P. afra. S. pseudocordifolia, S. rigescens, S. madagascariensis and D. delagoensis). Leaves were the preferable plant part used and were mostly applied topically as a paste, powder or sap on the affected skin area. This is encouraging for sustainable development purposes as the traditional use favours plant parts that can be regrown with ease. It is also noted that lay people are using their medicinal plants conservatively as it is a valuable free source in their primary health care system. None of the plant species are threatened or endangered with respect to their conservation status, except H. hemerocallidea which is reported to be declining in the wild [55]. Further studies are under way to validate the possible antimicrobial efficacies of these plants (independently or their use in various combinations) against skin relevant pathogens. New knowledge to this effect may offer superior efficacies of plant species other than H. hemerocallidea. This information can be communicated back to the lay people with recommendations of substitutive uses which will protect the declining H. hemerocallidea populations.

The preference of traditional medicine over allopathic medicine by most of the interviewees strengthens previous documentation on the importance that traditional medicine can have in the primary health care system in this rural community. The lay people who use traditional medicine may not understand the scientific rational behind their medicines, but there is no doubt that they perceive from personal experience, that some of these medicinal plants are highly effective.

Additional file

Additional file 1: Table S1. Medicinal plants used for the treatment of skin disorders in a rural community in northern Maputaland [11,18,19,21,35,36,39-42,56-85].

Competing interests

The authors declare that they have no competing interest.

Authors' contributions

HDW and SW conceptualized the study and wrote the manuscript, SN and HDW carried out the field work. All authors read and approved the final manuscript.

Acknowledgements

Financial support was provided by the Research Committee of the University of Zululand and the National Research Foundation. Mr S Khumalo's help in acting as an interpreter is highly appreciated. The authors would like to express their sincere gratitude to all the interviewees for their hospitality and their willingness to share their traditional knowledge with us.

Author details

¹Department of Botany, University of Zululand, Private Bag X1001, KwaDlangezwa 3886, South Africa. ²Department of Pharmacy and Pharmacology, Faculty of Health Sciences, University of Witwatersrand, 7 York Road, Parktown 2193, South Africa.

Received: 29 April 2013 Accepted: 17 July 2013 Published: 19 July 2013

References

- Abbasi AM, Khan MA, Ahmad M, Zafar M, Jahan S, Sultana S: Ethnopharmacological application of medicinal plants to cure skin diseases and in folk cosmetics among the tribal communities of North-West Frontier Province, Pakistan. J Ethnopharmacol 2010, 128:322–335.
- Njoronge GN, Bussmann RW: Ethnotherapeutic management of skin diseases among the Kikuyus of Central Kenya. J Ethnopharmacol 2007, 111:303–307.
- Tschachler E, Bergstresser PR, Stingl G: HIV-related skin diseases. Lancet 1996, 348:659–663.
- Quave CL, Pieroni A, Bennett BC: Dermatological remedies in the traditional pharmacopoeia of Vulture-Alto Bradano, inland southern Italy. *J Ethnobiol Ethnomed* 2008, 4:5. doi:10.1186/1746-4269-4-5.
- WHO: Violence and injury prevention. World Health Organization. 2012 [http://www.who.int/violence_injury_prevention/other_injury/burns/en/]
- Lim DV: *Microbiology*. 2nd edition. New York: McGraw-Hill International Publications; 1998.
- Hay R, Bendec SE, Chen S, Estrada R, Haddix A, McLeod T: Mahé: skin diseases. In Disease Control Priorities in Developing Countries. 2nd edition. Edited by Jamison DT, Breman JG, Measham AR, Alleyne G, Claeson M, Evans DB, Jha P, Mills A. Washington (DC): Musgrove; 2006;707–721.
- 8. Bank W: World Development Indicators. Washington (DC): World Bank; 2002
- Sharma KK, Kotoky J, Kalita JC, Sarma GC: Traditional use of medicinal plants for anti-ringworm therapy in some parts of Kamrup District of Assam, a North Eastern State of India. *APJPM* 2012:S316–S319.
- Agyare C, Asase A, Lichtenberg M, Niehues M, Deters A, Hensel A: An ethnopharmacological survey and in vitro confirmation of ethnopharmacological use of medicinal plants used for wound healing

in Bosomtwi-Atwima-Kwanwoma area, Ghana. *J Ethnopharmacol* 2009, **125:**393–403.

- Adetutu A, Witson AM, Corcoran O: Ethnopharmacological survey and in vitro evaluation of wound-healing plants used in South-western Nigeria. J Ethnopharmacol 2011, 137:50–56.
- Gul F, Shinwari ZK, Afzal I: Screening of indigenous knowledge of herbal remedies for skin diseases among local communities of North West Punjab, Pakistan. Pakistan J Bot 2012, 5:1609–1616.
- Saikia AP, Ryakala VK, Sharma P, Goswami P, Bora U: Ethnobotany of medicinal plants used by Assamese people for various skin ailments and cosmetics. J Ethnopharmacol 2006, 106:149–157.
- 14. Mabona U, Van Vuuren SF: Southern African medicinal plants used to treat skin diseases. *South Afr J Botany* 2013, 87:175–193.
- Van Wyk B-E, De Wet H, Van Heerden FR: An ethnobotanical survey of medicinal plants in south-eastern Karoo, South Africa. South Afr J Botany 2008, 74:696–704.
- Thring TSA, Weitz FM: Medicinal plant use in the Bredasdorp/Elim region of the Southern Overberg in the Western Cape Province of South Africa. *J Ethnopharmacol* 2006, 103:261–275.
- 17. Grierson DS, Afolayan AJ: Antibacterial activity of some indigenous plants used for the treatment of wounds in the Eastern Cape, South Africa. *J Ethnopharmacol* 1999, **66**:103–106.
- Hutchings A, Scott AH, Lewis G, Cunningham A: Zulu Medicinal Plants. An Inventory. Pietermaritzburg: University of Natal Press; 1996.
- Mabogo DEN: *The Ethnobotany of Vhavenda*. MSc thesis: University of Pretoria, Botany Department, South Africa; 1990.
- Bhat RB, Jacobs TV: Traditional herbal medicine in Transkei. J Ethnopharmacol 1995, 48:7–12.
- 21. Van Wyk B-E, Van Oudtshoorn B, Gericke N: *Medicinal Plants of South Africa*. 2ndedition. Pretoria: Briza Publications; 2009.
- De Beer JJJ, Van Wyk B-E: An ethnobotanical survey of the Agter-Hantam, Northern Cape Province, South Africa. South Afr J Botany 2011, 77:741–754.
- 23. Philander LA: An ethnobotany of Western Cape Rasta bush medicine. *J Ethnopharmacol* 2011, **138**:578–593.
- Semenya S, Potgieter M, Tshisikhawe M, Shava S, Maroyi A: Medicinal utilization of exotic plants by Bapedi traditional healers to treat human ailments in Limpopo province, South Africa. J Ethnopharmacol 2012, 144:646–655.
- Statistics South Africa: Community Survey 2007: Municipal data on household services. 2007 [http://www.statssa.gov.za/community_new/content.asp]
- Mucina I, Rutherford MC, Powrie IW: Vegetation Map of South Africa, Lesotho and Swaziland, 1:1,000,000 scale sheet maps. South African National Biodiversity Institute: Pretoria; 2005. ISBU 1-919976-22-1.
- De Wet H, Nkwanyana MN, Vuuren SF: Medicinal plants used for the treatment of diarrhoea in northern Maputaland, KwaZulu-Natal Province, South Africa. J Ethnopharmacol 2010, 130:284–289.
- York T, De Wet H, Van Vuuren SF: Plants used for treating respiratory tract infections in rural Maputaland, KwaZulu-Natal, South Africa. *J Ethnopharmacol* 2011, 135:696–710.
- De Wet H, Nzama VN, Van Vuuren SF: Medicinal plants used for the treatment of sexually transmitted infections by lay people in northern Maputaland, KwaZulu-Natal Province, South Africa. South Afr J Botany 2012, 178:12–20.
- Giday M, Asfaw Z, Woldu Z: Medicinal plants of the Meinit ethnic group of Ethiopia: An ethnobotanical study. J Ethnopharmacol 2009, 124:513–521.
- Cunningham A: African Medicinal Plants: setting priorities at the interface between conservation and primary healthcare. Paris: People and Plants Working Paper 1, UNESCO; 1993:1–50.
- Botha J, Witkowski EDTF, Shackleton CM: Factors influencing prices of medicinal plants traded in the Lowveld, South Africa. Int J Sust Dev World 2007, 14:450–469.
- Dahlberg AC, Trygger SB: Indigenous medicine and primary health care: The importance of lay knowledge and use of medicinal plants in rural South Africa. *Hum Ecol* 2009, 37:79–94.
- Bruschi P, Morgan M, Mancini M, Signorini A: Traditional healers and lay people: A qualitative and quantitative approach to local knowledge on medicinal plants in Muda (Mozambique). *J Ethnopharmacol* 2011, 138:543–563.
- Corrigan BM, Van Wyk B-E, Geldenhuys CJ, Jardine JM: Ethnobotanical plant uses in the KwaNibela Peninsula, St Lucia, South Africa. South Afr. J. Botany 2011, 77:346–359.

- Inngjerdingen K, Nergård CS, Diallo D, Mounkoro PP, Paulsen BS: An ethnopharmacological survey of plants used for wound healing in Dogonland, Mali, West Africa. J Ethnopharmacol 2004, 92:233–244.
- Martínez GJ, Barboza GE: Natural pharmacopoeia used in traditional Toba medicine for the treatment of parasitosis and skin disorders (Central Chaco, Argentina). J Ethnopharmacol 2010, 132:86–100.
- Dey A, Gupta B, De JN: Traditional phytotherapy against skin diseases and in wound healing of the tribes of Purulia district, West Bengal, India. J Med Plants Res 2012, 2012(33):4825–4831.
- Watt JM, Breyer-Brandwijk MG: The Medicinal and Poisonous Plants of Southern Africa 2nd edition. London: Livingstone; 1962.
- Pooley E: The complete Field Guide to Trees of Natal Zululand and Transkei. Durban: Natal Flora Publications Trust; 2003.
- Bhat P, Hegde G, Hegde GR: Ethnomedicinal practices in different communities of Uttara Kannada district of Karnataka for treatment of wounds. J Ethnopharmacol 2012, 143:501–514.
- 42. Van Wyk B-E, Gericke N: People's Plants. Pretoria: Briza Publications; 2000.
- Bruneton J: Pharmacognosy, Phytochemiostry. Intercept, Hampshire: Medicinal Plants; 1995.
- Eldeen IMS, Elgorashi EE, Mulholland DA, Van Staden J: Anolignan B: a bioactive compound from the roots of *Terminalia sericea*. *J Ethnopharmacol* 2006, 103:135–138.
- Drewes SE, Elliot E, Khan F, Dhlamini JT, Gcumisa MS: *Hypoxis* hemerocallidea – Not merely a cure for benign prostate hyperplasia. *J Ethnopharmacol* 2008, 119:593–598.
- Tshikalange TE, Meyer JJM, Lall N, Munoz E, Sancho R, Van de Venter M, Oosthuizen V: *In vitro* anti-HIV-1 properties of ethnobotanically selected South African plants used in the treatment of sexually transmitted diseases. *J Ethnopharmacol* 2008, 2008(119):478–481.
- Martinez GJ, Barboza GE: Natural pharmacopeia used in traditional Toba medicine for the treatment of parasitosis and skin disorders (Central Chaco, Argentina). J Ethnorpharmacol 2010, 132:86–100.
- Njoroge GN, Bussmann RW: Ethnotherapeutic management of skin diseases among the Kikuyus of Central Kenya. J Ethnopharmacol 2007, 111:303–307.
- Scheven D, Barker P, Govindasamy J: Burns in rural KwaZulu-Natal: Epidemiology and the need for community health education. Burns 2012, 38:1224–1230.
- Mølgaard P, Holler JG, Asar B, Liberna I, Rosenbæk LB, Jebjerg CP, Jørgensen L, Lauritzen J, Guzman A, Adsersen A, Simonsen HT: Antimicrobial evaluation of Huilliche plant medicine used to treat wounds. *J Ethnopharmacol* 2011, 138:219–227.
- Hon EKL, Lee K, Tse HM, Lam LN, Tam KC, Chu KM, Lee V, Lau C, Leung TF: A survey of attitudes to traditional Chinese medicine in Hong Kong pharmacy students. *Complement Ther Med* 2004, 12:51–56.
- 52. Jäger AK: Is traditional medicine better off 25 years later? *J Ethnopharmacol* 2005, 100:3–4.
- Kou M-J, Chen J-X: Integrated traditional and western medicine for treatment of depression based on syndrome differentiation: a metaanalysis of randomized controlled trials based on the Hamilton depression scale. JTCM 2012, 32:1–5.
- 54. Van Wyk B-E, Wink M: *Medicinal Plants of South Africa*. Pretoria: Briza Publications; 2004.
- Raimondo D, Von Staden L, Foden W, Victor JE, Helme NA, Tuner RC, Kamundi DA: *Manyana: Red List of South African plants. Strelitzia 25.* Pretoria: South African National Biodiversity Institute; 2009.
- Abbiw DK: Useful plants of Ghana. West African uses of wild and cultivated plants. London: Intermediate Technology Publications and Royal Botanic Gardens Kew; 1990.
- Hedberg I, Hedberg O: Inventory of plants used in traditional medicine in Tanzania. I. plants of the families Acanthaceae-Cucurbitaceae. *J Ethnopharmacol* 1982, 6:29–60.
- Kisangau DP, Herbert VM, Lyaruu HVM, Hosea KM, Joseph CC: Use of traditional medicines in the management of HIV/AIDS opportunistic infections in Tanzania: a case in the Bukoba rural district. *J Ethnobiol Ethnomed* 2007, 29:1746–4269.
- Odugbemi TO: Medicinal plants useful for malaria therapy in Okeigbo Ondo state, Southwest Nigeria. Afr J Tradit Complement Altern Med 2001, 2:191–198.
- 60. Andrade-Cetto A: Ethnobotanical study of the medicinal plants from Tlanchinol, Hidalgo, México. J Ethnopharmacol 2009, 122:163–171.

- Namukobe J, Kaseneneb JM, Kiremire BT, Byamukama R, Kamatenesi-Mugisha M, Krief S, Dumontet V, Kabasa JD: Traditional plants used for medicinal purposes by local communities around the Northern sector of Kibale National Park, Uganda. *J Ethnopharmacol* 2011, 136:236–245.
- Amril E, Kisangau DP: Ethnomedicinal study of plants used in villages around Kimboza forest reserve in Morogoro, Tanzania. J Ethnobiol Ethnomed 2012, 8:1–9.
- Chhabra SC, Mahunnah RLA, Mshiu EN: Plants used in traditional medicine in eastern Tanzania. II. Angiosperms (Capparidaceae to Ebenaceae). *J Ethnopharmacol* 1989, 25:339–35.
- Boer HJ, Kool A, Broberg A, Mziray WR, Hedberg I, Levenfors JJ: Anti-fungal and anti-bacterial activity of some herbal remedies from Tanzania. *J Ethnopharmacol* 2005, 96:461–469.
- Nadembega P, Boussim IJ, Nikiema JB, Poli F, Antognoni F: Medicinal plants in Baskoure, Koutteenga Province, Burkina Faso: an ethnobotanical study. J Ethnopharmacol 2011, 133:378–395.
- 66. Pujol J: *Nature-Africa-The herbalist Handbook*. Durban: Jean Pujol Natural Healers' Foundation; 1990.
- Maphosa V, Masika PJ, Moyo B: Investigation of the anti-inflammatory and antinociceptive activities of *Elephantorrhiza elephantina* (Burch.) Skeels root extract in male rats. *AJB* 2009, 24:7068–7072.
- Oliver-Bever B: Medicinal plants in tropical west Africa II. Plants acting on the nervous system. J Ethnopharmacol 1983, 7:1–93.
- Chinsembu KC, Hedimbi M: An ethnobotanical survey of plants used to manage HIV/AIDS opportunistic infections in Katima Mulilo, Caprivi region, Namibia. J Ethnobiol Ethnomed 2010, 25:1–9.
- Hamill FA, Apio S, Mubiru NK, Bukenya-Ziraba R, Mosango M, Maganyi WO, Soejarto DD: Traditional herbal drugs of Southern Uganda, II: literature analysis and antimicrobial assays. J Ethnopharmacol 2003, 84:57–78.
- Mosango M: Hibiscus surattensis L. In PROTA 2: Vegetables/Légumes. [CD-Rom]. Wageningen: PROTA; 2004:696.
- Morton JF: Mucilaginous plants and their uses in medicine. J Ethnopharmacol 1990, 29:245–266.
- Rahmatullah M, Hossan S, Hanif A, Roy P, Jahan R, Khan M, Chowdhury MH, Rahman T: Ethnomedicinal applications of plants by the traditional healers of the Marma Tribe of Naikhongchhari, Bandarban District, Bangladesh. Adv Nat Appl Sci 2009, 3(Adv.in Nat. Appl. Sci):392–401.
- 74. Pattewar SV: *Kalanchoe pinnata*: Phytochemical and pharmacological profile. *JJPP* 2012, 1:1–8.
- Taylor JLS, Esameldin E, Elgorashi EE, Maes A, Van Gorp U, De Kimpe N, Van Staden J, Verschaeve L: Investigating the safety of plants used in South African Traditional Medicine: testing for genotoxicity in the micronucleus and alkaline comet assays. *EMM* 2003, 42:144–154.
- Owolabi OJ, Omogbai EKI, Obasuyi O: Antifungal and antibacterial activities of the ethanolic and aqueous extract of *Kigelia africana* (Bignoniaceae) stem bark. *AJB* 2007, 14:1677–1680.
- Kumar B, Vijayakumar M, Govindarajan R, Pushpangadan P: Ethnopharmacological approaches to wound healing-Exploring medicinal plants of India. J Ethnopharmacol 2007, 114:103–113.
- Hedberg I, Staugård F: Traditional Medicinal Plants. Gaborone: Ipeleng Publishers; 1989.
- Williams VL, Falcão MP, Wojtasik EM: Hydnora abyssinica: Ethnobotanical evidence for its occurrence in southern Mozambique. South Afr J of Botany 2011, 77:474–478.
- Shackleton SE, Shackleton CM, Cunningham T, Lombard C, Sullivan CA, Netshiluvhi TR: Knowledge on Sclerocarya birrea subsp. caffra with emphasis on its importance as a non-timber forest product in South and southern Africa: a summary. Part 1: taxonomy, ecology and role in rural livelihoods. South Afr Forest J 2002, 194:27–41.
- Githens TS: Drugs Plants of Africa. African Handbooks, Vol. 8. Philadelphia: University of Pennsylvania Press; 1949.
- Augustino S, Hall JB, Makonda FBS, Ishengoma RC: Medicinal Resources of the Miombo woodlands of Urumwa, Tanzania: plants and its uses. J Med Plants Res 2011, 27:6352–6372.
- Nanyingi MO, Mbaria JM, Lanyasunya AL, Wagate CG, Koros KB, Kaburia HF, Munenge RW, Ogara OW: Ethnopharmacological survey of Samburu district, Kenya. J Ethnobiol Ethnomed 2008, 14:1746–4269.

- Bryant AR: Zulu Medicine and Medicine-Men. Cape Town: Struik Publishers; 1996.
- Mpiana PT, Mudogo V, Tshibangu DST, Kitwa EK, Kanangil AB, Lumbu JBS, Ngbolua KN, Atibu EK, Kakule MK: Antisickling activity of anthocyanins from Bombax pentadrum, Ficus capensis and Ziziphus mucronata: photodegradation effect. J Ethnopharmacol 2008, 120:413–418.

doi:10.1186/1746-4269-9-51

Cite this article as: De Wet *et al.*: Medicinal plants used for the treatment of various skin disorders by a rural community in northern Maputaland, South Africa. *Journal of Ethnobiology and Ethnomedicine* 2013 **9**:51.

Submit your next manuscript to BioMed Central and take full advantage of:

- Convenient online submission
- Thorough peer review
- No space constraints or color figure charges
- Immediate publication on acceptance
- Inclusion in PubMed, CAS, Scopus and Google Scholar
- Research which is freely available for redistribution

) BioMed Central

Submit your manuscript at www.biomedcentral.com/submit