### RESEARCH

**Open Access** 



# Traditional knowledge on herbal drinks among indigenous communities in Azad Jammu and Kashmir, Pakistan

Neelam Rashid<sup>1,3</sup>, Rodrigue Castro Gbedomon<sup>2\*</sup>, Mushtaq Ahmad<sup>3</sup>, Valère Kolawolé Salako<sup>2</sup>, Muhammad Zafar<sup>3</sup> and Khafsa Malik<sup>3</sup>

### Abstract

**Background:** Traditional knowledge about the use of medicinal plants for herbal drinks (HDs) is not well documented in the Azad Kashmir region despite their widespread use. This study highlights the taxonomic diversity and traditional knowledge on medicinal plants used for HDs while examining the diversity of diseases treated with HDs in the study area.

**Methods:** Individual discussions were conducted with 255 informants (84 women and 171 men). Data gathered included (i) informant age and gender, (ii) HD species and respective plant parts used, (iii) health disorders treated, and (iv) mode of preparation and utilizations. Quantitative ethnobotanical indices including relative frequency of citation (RFC), informant consensus factor (ICF), and use value (UV) were used for data analyses.

**Results:** Altogether, 73 medicinal plants belonging to 40 families and 66 genera were reported to be used in HD preparations, with Asteraceae being the richest family. The average number of HD species cited was  $9.09 \pm 0.17$  per informant and did not vary either by age or gender. In addition, men and women, and adults and the young used the same pool of species (dissimilarity nearly zero). The most used plant parts were leaves (20.00%), roots (17.25%), and fruits (16.47%). Based on UV, the top five most used species were *Valeriana jatamansi, Isodon rugosus, Onopordum acanthium, Acacia nilotica,* and *Viola canescens;* and the UV was similar among gender and age categories too. The most utilized herbal preparation forms included decoctions, infusions, and tea. One hundred and eleven diseases grouped into 13 ailment categories were reported to be cured using HDs. The main category of disease treated with HDs was gastrointestinal (GIT) disorders (RFC = 17.43%). Relatively few species were used by a large proportion of informants for each category of ailment (ICF  $\geq$  0.60). Only one species was used for "glandular disorders" and "eye diseases" (ICF = 1).

A novelty of about 22% (16 species) was recorded for HD species in the present work.

**Conclusion:** The diversity of medicinal plant species used as HDs and the associated traditional knowledge are of considerable value to the indigenous communities of the Azad Kashmir region. Therefore, there is a need for conservation and preservation of medicinal HD species as well as the wealth of indigenous knowledge. The conservation effort should be high for species in the ailments categories glandular disorders and eye diseases. The therapeutic uses of HDs have provided basic data for further research focused on phytochemical and pharmacological studies and conservation of the most important species.

\* Correspondence: gbedomon@gmail.com

<sup>2</sup>Laboratoire de Biomathématiques et d'Estimations Forestières, Faculty of Agronomic Sciences, University of Abomey-Calavi, 04BP 1525 Cotonou, Benin Full list of author information is available at the end of the article



© The Author(s). 2018 **Open Access** This article is distributed under the terms of the Creative Commons Attribution 4.0 International License (http://creativecommons.org/licenses/by/4.0/), which permits unrestricted use, distribution, and reproduction in any medium, provided you give appropriate credit to the original author(s) and the source, provide a link to the Creative Commons license, and indicate if changes were made. The Creative Commons Public Domain Dedication waiver (http://creativecommons.org/publicdomain/zero/1.0/) applies to the data made available in this article, unless otherwise stated.

#### Background

Traditional medicine (TM), also known as complementary and alternative medicine in developed countries, is widely used and is of rapidly growing interest in health care systems all over the world. About 80% of the world's population, particularly in developing regions, relies on TM practices to meet their health care needs [1, 2]. TM is very popular and attracts much attention from a large spectrum of health system stakeholders, not only for its accessibility and affordability for poor people but also because of the risk of adverse effects of chemical drugs in allopathic medicine. As a recognition of its importance and as a response to skepticism and disbelief from some stakeholders, in 2002, the World Health Organization defined a strategy to address issues of policy, safety, efficacy, quality, access, and rational use of TM [3]. TM includes medication therapies and nonmedication therapies. Whereas the latter are carried out primarily without the use of medication, the first involve the use of herbal medicines [4-6], animal parts [7-10], and minerals [11, 12].

Among the medication therapies, herbal medicine or phytotherapy is encountered worldwide, and its use is very ancient. Human use of plants as medicines was dated to at least the Middle Paleolithic age some 60,000 years ago [13, 14]. The Himalayan region comprised of Afghanistan, Bangladesh, Bhutan, China, Myanmar, Nepal, Pakistan, and India is reputed to be a rich storehouse and hotspot of valuable medicine plant species. About 1748 plant species corresponding to 21.85% of the local 8000 angiosperm species are used for medicinal purposes [15].

In Pakistan, the flora is quite rich and is estimated to consist of about 6000 species of higher plants of which 600 to 700 species, the majority growing in the wild, are used for medicinal purposes [16]. Throughout the country, TM using plant species is popularly practiced among a large segment of its population [17-20]. Eighty percent of people belonging to the rural areas still depend upon the herbal medicines in Pakistan. The most realistic and commonly employed therapy for diseases is to make infusions or decoctions from different plant parts [21]. Local market systems named "Pansara" specifically dealing with medicinal business have been reported [16, 22-24], with important quantities of plants exchanged locally or exported. For some years, important concerns due to excessive use of herbal medicine have arisen and are related to the conservation issue of medicinal plant species [16] and adulteration of botanical medicine [24]. Indeed, the majority of medicinal plants used for the herbal drug industry and local communities come from wild collection. Overexploitation and unsuitable collection methods are contributing to the extinction of some medicinal plants and bringing others to the brink of extinction [16]. Beyond the conservation issue, the excessive use of medicinal plants may lead to the misidentification of adulterant plants, hence compromising the quality control and standardization [25]. Moreover, ethnobotanical medicine in Pakistan is still a huge field of investigation. The last review on medicinal plants in Pakistan [25] evidenced the gaps of knowledge on herbal medicine and called upon extensive research. This paper aims at contributing to this ongoing body of knowledge in herbal medicinal, focusing on HDs.

HDs refer to beverages made from the infusion or decoction of herbals, spices, fruits, or other plant materials, served cold or hot. They include herbal teas, fruit drinks, infusions, and decoctions. HDs are highly appreciated mostly because of their therapeutic purposes [26]. In Pakistan, the available literature on medicinal plants used for HDs is recent and preliminary [2, 27], and important issues remain unanswered and insufficiently documented. Using the region of Azad Jammu and Kashmir in Pakistan, this study aims at:

- 1. Assessing the taxonomic diversity of plants used for HDs. The medicinal plant richness of Pakistan is estimated to be about 600 to 700 plant species [25]. What is the taxonomic composition of the pool selected for HD preparation? Based on the nonrandom selection theory [28, 29], which predicts that medicinal plant selection is not random, it is expected that the number of medicinal plant species used for HDs differs across botanical families.
- 2. Assessing the traditional knowledge on HDs and its relationship with age and gender. Indeed, the use of medicinal plants is based on trial and error and is passed on from one generation to another, after refinement and additions [30]. What is the traditional knowledge (species uses, plant parts used, mode of preparation, etc.) related to HD preparation? Because various individual sociocultural and demographic traits, mainly gender and age, are correlated with an individual's level of plant knowledge [31–33], we expected traditional knowledge related to HDs to be associated with age and gender. With women and older people tending to have a greater knowledge of local medicinal flora [31, 34], we hypothesized that traditional knowledge on HDs is mostly held by women and old people in Pakistan.
- 3. Assessing the diversity of diseases treated by HDs. About 10–12% of plants in Pakistan are used to meet health care needs. In the special case of HDs made of medicinal plants, what diseases are treated, and which plants are solicited? We expected some diseases to be treated by a restricted set of plants.

#### Methods

#### Study area

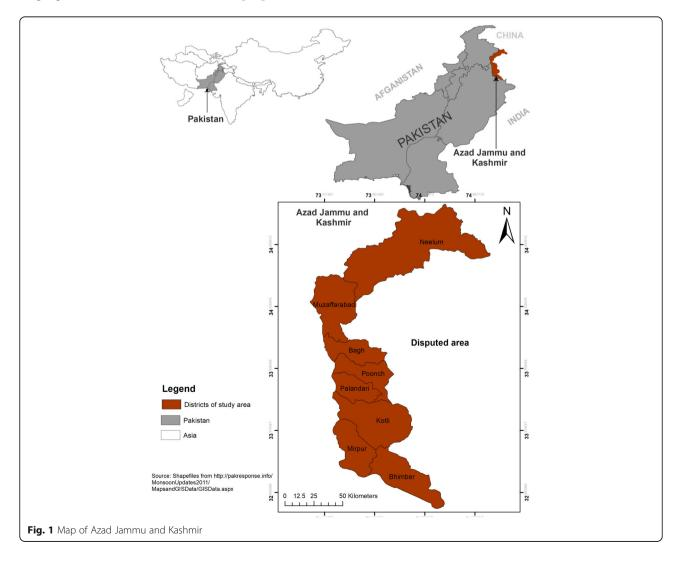
The region of Azad Kashmir is positioned between 34°22′ North latitude and 73°28′00 East longitude. The total area is about 13,297 km<sup>2</sup> [35]. The study sites included eight districts; Muzaffarabad, Mirpur, Kotli, Bagh, Poonch, Palandari, Neelum, and Bhimber. The region of Azad Jammu and Kashmir is character-ized by a craggy landscape, mountains, waterfalls, paddocks, river, streams, plains, and forests [36] (Fig. 1).

The region of Azad Jammu and Kashmir has varied climatic characteristics with temperate, humid, subtropical, and sub-alpine eco-regions. Due to peculiar geographical and climatic conditions, this area is gifted with a rich floral diversity [37]. The local inhabitants of Azad Jammu and Kashmir belong to various cultures and speak different local or native languages such as Pahari, Pothohari, Hindko, and Gojri, and the Urdu language is also well-known to the local people.

### Ethnographic and socio-economic characteristics of the Azad Jammu and Kashmir region

Overall in the Azad Jammu and Kashmir region, Mughals, Syed, Raja, Chaudhary, and Maliks are the prominent castes. Azad Kashmir is generally considered as a Pahari speaking region. There is a large Gojri community and some pockets of Kashmiri, especially in Neelam Valley regions. Hindu and Punjabi are also spoken in Muzaffarabad and Bhimber areas, respectively, adding to the cultural diversity of this region. Urdu enjoys the status of official language in the region. Kashur, the language of Kashmir, is spoken by families residing in different parts of Azad Kashmir [38]. The population of the valley is approximately over 4 million. The population density in Azad Kashmir is estimated at 343.5 inhabitant/km<sup>2</sup>.

Internally, the region of Azad Jammu and Kashmir is organized into three administrative divisions including Mirpur, Poonch, and Muzaffarabad. The divisions are further divided into 10 districts and 30 sub-districts or



Tehsils. Most of the Kashmiris live in villages and are dependent on agriculture. Local people are primarily affiliated with agriculture and also rear livestock. The plain areas of this region have an agricultural economy primarily dependent on rainfall. Maize, wheat, and rice are the main crops, and beans and peas are also cultivated in the area. Tourism has greatly improved the socioeconomic conditions of the area by providing job opportunities to local people. Local people work in hotels and restaurants, as guides and jeep drivers, and some have opened shops at tourist resorts.

#### Sampling and data collection Sampling

The sampling method combined both probabilistic and non-probabilistic approaches. First, 5 villages were purposely chosen in each one of the 8 districts of the study area, for a total of 40 villages. The main criterion of selection was the prevalence of herbal medicine practice. Second, for each district, a sub-sample size of about 30 to 35 informants was chosen, for a total of 255 informants for the whole study area. A sample size of a minimum of 30 informants per district is the minimum size for a good approximation of the normal distribution [39] and for sound statistical analyses. Before entering each of the study areas, permission was sought from a local area leader after explaining the objectives of the study. From this leader, we took the name of the first key informant, whereas the rest of the respondents were selected by a snowball sampling technique [40]. Out of the 255 interviewed persons, 76 % were male, and the remaining 24% were female. Thirty percent of informants were under 40 years old.

#### Data collection

The collection of data was undertaken by an experienced researcher who had a strong knowledge of the local languages and culture of Azad Jammu and Kashmir. Ethnobotanical data were collected during individual interviews and group discussions with informants. Questions asked during the interviews were related to socio-demographic characteristics of informants (name, age, gender, occupation, area, etc.) and plant information (local name of species, habitat, part used, disease treated, mode of preparation and utilization, dose of application, duration of treatment, status of the species, etc.). Interviews were conducted in the local language and lasted on average 15 to 30 min depending on interview conditions.

The specimens of the plants used in HDs were collected and preserved using herbarium techniques as suggested by [41]. Vouchers were first identified using the Flora of Pakistan and were sent to the National Herbarium of Pakistan (http://herbarium.qau.edu.pk/) in Islamabad for formal identification and authentication.

#### **Concept clarification**

Herbal medicine, also known as herbalism or botanical medicine, is a medical system based on the use of plants or plant extracts to treat illness and to assist bodily functions. Sometimes, herbal remedies are prepared as drinks by following different techniques and are served hot or cold. They include herbal teas, fruit drinks, infusions, and decoctions prepared for medicinal purposes. This definition excludes "recreational tea" [26] and other beverages prepared as an infusion or decoction that are consumed primarily in a food fortification context or for their general socio-cultural and recreational value. There are different modes of preparation/utilizations of HDs (Table 1).

#### **Ethical consideration**

The data were collected with critical care by keeping in view the cultural values of local communities. Respondents were informed that the study was carried out for academic reasons and not for commercial purposes. Finally, informants acknowledged the concept and reached an agreement. Prior, informed consent was obtained for conducting interviews, and the researchers involved in the conceptualization of this study adhered to the ethical guidelines of the International Society of Ethnobiology [42].

#### Statistical analyses

Quantitative ethnobotanical indices including relative frequency of citation (RFC), informant consensus factor (ICF), and use value (UV) were used for data analyses.

## Taxonomic diversity of plants used in HDs by communities in Azad Jammu and Kashmir

The taxonomic plant diversity was assessed through the calculation of the species richness, genera richness, and

Table 1 Definition of some concepts related to herbal drinks

Herbal drinks	Definition
Herbal tea (HT)	An herbal beverage made with flowers, leaves, and soft stems of plants. Herbal tea is light combining both recreational and medicinal purposes.
Herbal infusion (HI)	An herbal tea made from longer steeping or boiling with a larger amount of herb. Herbal infusion is exclusively used for medicinal purpose and to provide body with high dose of vitamins and minerals. Infusion is intended to extract vitamins and volatile ingredients from the leaves and flowers.
Herbal decoction (HD)	An herbal beverage made with roots, barks, seeds, rhizomes, and woods and intended to extract mineral salts and bitter principles from plants. Unlike infusions, decoctions are left on the heat and simmered for a length of time.
Herbal fruit juice (HFJ)	An herbal beverage made with fruits.

family richness. The RFC of species, expressed as the ratio (in %) between the numbers of informants who cited the species divided by the total number of surveyed informants, was used to identify the most frequently cited species.

### Local traditional knowledge on HDs in Azad Jammu and Kashmir

Gender and age differences in the knowledge of HD species The species used for HDs were compared between men and women and between informants aged less than 40 years and informants aged 40 years and older using both quantitative and qualitative aspects. The rationale for this analysis was that number of species used may be similar, whereas the species used could be quite different. A Poisson generalized linear model (GLM) was used to assess the relationship between the number of species cited on one hand, and gender and age category and their interaction on the other. Analysis of similarities (ANOSIM) [43] was used to test whether there was a significant difference between men and women or informants aged less than 40 years and those aged 40 years and older with respect to species used. ANOSIM provides a way to test whether there is a significant difference between two or more groups of sampling units. ANOSIM operates directly on a dissimilarity matrix and is philosophically allied with non-metric multidimensional scaling ordination [44] in that it uses only the rank order of dissimilarity values. If two groups of sampling units are really different in their species composition, then compositional dissimilarities between the groups ought to be greater than those within the groups. The ANOSIM statistic R is based on the difference of mean ranks between groups. It ranges from 0 to 1, 0 indicating a completely random grouping and 1 indicating a completely different species composition.

**Plant parts used for HDs** First, a list of plant parts used for HDs was established. Next, the RFC of each plant part expressed as the proportion of informants who mentioned that plant part was computed as a measure of informant consensus on its use in an HD.

**Preparation and mode of utilization** The diversity of the preparation mode of HDs and its occurrence among informants was calculated using RFC. The utilization mode reported by informants was then described.

#### Medicinal uses of HDs in Azad Jammu and Kashmir

**Informant consensus on medicinal uses of HDs** To determine informant consensus on the spectrum of species used for each category of ailment, the ICF was

calculated. Here, ICF estimates the relationship between the "number of use-reports in each category ( $n_{\rm ur}$ ) minus the number of species used ( $n_{\rm t}$ )" and the "number of use-reports in each category minus 1," as described in Eq. 1.

$$ICF = \frac{n_{\rm ur} - n_{\rm t}}{n_{\rm ur} - 1} \tag{1}$$

Values of ICF range from 0 to 1. A high value (close to 1) indicates that relatively few taxa (usually species) are used by a large proportion of people, whereas a low value indicates that the informants disagree on the taxa to be used in the treatment within a category of illness.

UV of HD plant species and relationship with gender and age category of informants The importance of each single species in HDs was estimated using the relative UV [45], which is a modified version of the UV method introduced by Phillips and Gentry [46]. This modified version of UV (Eq. 2) captures all the known uses by an individual:

$$UV = \sum_{i=1}^{n} \frac{UR_i}{n}$$
(2)

 $UR_i$  is the number of use-reports mentioned by informant i. n is the number of informants.

UV was used to identify the top 14 species in HDs, i.e., species with the highest values of UV. The data showed that for all top 14 species, each informant mentioned either one or no use of each single species (i.e., no informant mentioned more than one use for each single species). Therefore, a binomial logistic model was used to assess whether the UV of each of the top 14 species was related to gender and age category. The full model was first specified, and then a stepwise selection method based on AIC (Akaike information criterion) was used to select the parsimonious model.

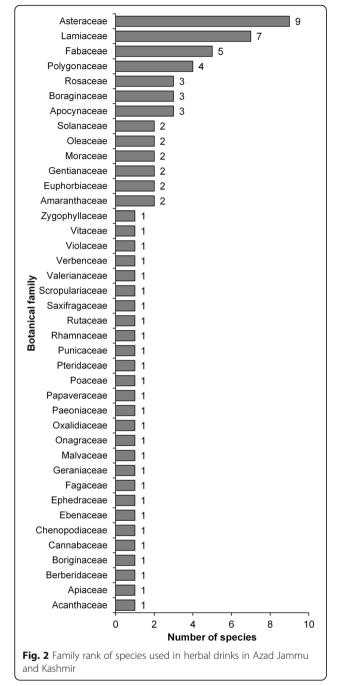
All statistical analyses were implemented in R software [47], and the significance level was considered at alpha = 0.05.

#### Results

### Taxonomic diversity and life form of plants used in HDs in Azad Jammu and Kashmir

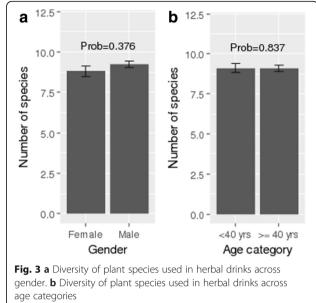
Seventy-three species belonging to 40 families and 39 genera were cited as being used for HDs. The richest family was Asteraceae (9 species) followed by Lamiaceae (7 species) and Fabaceae (5 species). Twenty-eight families had only one species, whereas seven families had only two species (Fig. 2). The most common genera reported were *Solanum, Morus*, and *Mentha*.

The 73 reported plant species were dominantly herbs (69.86%). The remaining were comprised of shrubs (16.43%), trees (12.35%), and climbers (1.36%).



### Local traditional knowledge on HDs in Azad Jammu and Kashmir

Gender and age differences in the knowledge of HD species Quantitatively, the number of cited species per informant varied from 1 to a maximum of 17. The number of reported species did not differ either between gender (df = 1, deviance = 0.78, prob. = 0.376) or between age categories (df = 1, deviance = 0.042, prob. = 0.837). Although not significant, men cited on average more species (9.23 ± 0.21) than women (8.82 ± 0.32) (Fig. 3a). The average number



of cited species was  $9.08 \pm 0.21$  for informants aged less than 40 years and  $9.12 \pm 0.29$  for informants aged 40 years and older (Fig. 3b).

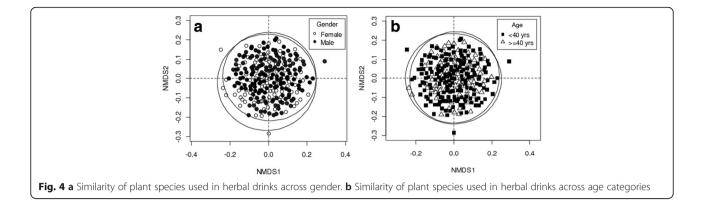
From a qualitative perspective, the ANOSIM R statistic was -0.0045 (prob. = 0.613) and 0.0083 (prob. = 0.225), respectively, for age and gender, indicating that both men and women or adults and the young used the same pool of species for HDs as illustrated by the quasi overlapping of the confidence ellipses (see Fig. 4).

#### Plant parts used in HD preparation

Overall, several parts of the plant were used in HDs, including leaves, roots, stems, fruit, seeds, rhizomes, and bark. Leaves was the most cited plant part (20.00%) followed by roots (17.25%) and fruits (16.47%). Seeds and rhizomes were the least cited plant parts and grouped in the category "others."

#### Preparation and modes of utilization of HDs

Generally, HDs are prepared using simple methods depending on the plant material. The utilization modes included tea, juice, infusion, decoction, and beverage. The main form of utilization reported by informants was decoction. Decoctions are easier to make because plant parts are only to be boiled with water. Mostly, fresh plant parts are preferably used in preparation of HDs as reported by informants, and dried parts are also used. Informants reported that drying the plant parts may reduce the effectiveness of bio agents, because the ingredients present are damaged to some extent. Almost all preparations reported in the study (Table 2) were made from a single plant species with addition of sugar, water, and in some cases honey to increase the taste.



#### UV of HD plant species

The UV of species varied from 0.0039 to 0.2196. The first 14 species with the highest values of UV are summarized in Table 3, with *V. jatamansi, I. rugosus, O. acanthium, A. nilotica,* and *V. canescens* being the top 5 most used species. The results of the models run to test how their UV varied across gender and age categories are summarized in Table 3 too. For all the species (except *V. jatamansi*), UV differed insignificantly (*p* value > 0.05) between men and women and between age categories. UV of *V. jatamansi* was lower for men (est = -0.88, se = 0.38, prob. = 0.021).

#### Medicinal uses of HDs in Azad Jammu and Kashmir

One hundred and eleven (111) diseases grouped into 13 ailment categories were reported to be cured using HDs (Table 4). The most frequently cited diseases were gastrointestinal (GIT) diseases, respiratory diseases, and fevers. The least cited diseases were urinary disorders, oral diseases, and infectious diseases (Table 4).

For all 10 ailment categories, values of IFC were all greater than 0.60 (Fig. 5) indicating that relatively few species were used by a large proportion of informants for each category of ailment. In paricular, only one species, *Quercus oblonga*, was used for "glandular disorders," and only one other, *Tagetes minuta*, was used for "eye diseases" (Fig. 5).

#### Discussion

This study conducted within the indigenous communities of the region of Azad Jammu and Kashmir, Pakistan (i) assessed the diversity and life forms of plants used in HDs and tested for generation and gender differences in terms of known HD plant species; (ii) identified the most commonly used plants for HDs and the species-specific uses relationship with gender and generation; (iii) documented plant parts used in HD preparations, preparation mode, and mode of utilization; and (iv) determined the diseases treated by HDs and the diversity of plants used for each disease.

#### HD plant diversity and life forms

Most of the people inherited traditional knowledge from their elders and continued to transmit it from one generation to another [48]. Female informants were less numerous in the present study, owing to the reason that they were reluctant to give information, and used plants in homes and at a domestic level only. Among the reported plant families, Asteraceae was the most used in the treatment of various diseases. The reason for dominance of this family in plants used for HDs may be that the plants belonging to this family are naturally diverse and widespread in the study area [49, 50]. Asteraceae is also the largest plant family in the world including over 1600 genera and 23,000 individual species, many of which are important for medicinal uses. This pattern is consistent with the non-random plant selection theory, which predicts that the number of medicinal species used in a botanical family in a given region would be linearly related to the total number of plant species in that family [51, 52]. Therefore, these plants are easily available and are consumed locally for various purposes, particularly medicinal uses. Family Asteraceae was also reported elsewhere to be the largest plant family in terms of the number of medicinal plants used in the treatment of various ailments [53, 54]. Such a similarity may be due to the presence of biologically active chemical constituents that make them medicinally important [55].

Herbs were exploited preferably than shrubs and trees because of their availability in addition to their high effectiveness for treatment of diseases than other growth forms. The frequent utilization of herbaceous medicinal plants was also described in studies conducted in various regions of the world [27, 56–59]. The reason for extensive utilization of herbs may be due to their easy accessibility as well as their therapeutic properties [60–62], as supported by the availability hypothesis, which predicts that plants are used for medicine because they are more accessible or locally abundant [63, 64].

Scientific name	Voucher no in   Pakistan NH	ו Local name	Life form	Plant part used	Administration	Disease treated††	Preparation mode	Active constituents [literature reference]	UV RFC
<i>Acacia nilotica</i> (L.) Willd. ex Delile Fabaceae	ISL -49,177	Keekar	Tree	Bark	Decoction	Toothache	Bark is ground to powder and put into boiling water. Decoction prepared is used for gargling in case of toothache.	Alkaloids, saponins, anthraquinones [102]	0.03 0.09
Achillea millefolium L. Asteraceae	ISL-40550	Rattiboti	Herb	Leaves, flower	Decoction, infusion, tea	Brain disorders, fever, <b>piles</b> , headache, stomach disorders	Boiling water is poured over dried leaves, and this hot infusion is taken to induce sweating that relieves fever. Tea is made by dissolving plant material in boiled water and sugar can also be added. Tea is consumed in case of stomach disorders.	Tannins, flavonoids, saponins [103]	0.16 0.27
† <i>Adiantum venustum</i> D. Don Pteridaceae	ISL-100609	Kakwa	Herb	Leaves, roots	Infusion	Fever	Infusion of leaves is prepared by pouring hot water over leaves of plant. Sugar can also be added. This infusion is taken twice a day to relieve fever.	Flavonoids, terpenoids, steroids [104]	0.08 0.14
<i>Aerva javanica</i> (Burm.f.) Juss. ex Schult. Amaranthaceae	ISL-50064	Boikalan	Herb	Leaves	Infusion	Stomach disorders	Leaves are infused in hot water which is then consumed to get ease from stomach disorders.	Terpenoids, alkaloids [105]	0.01 0.12
<i>Ajuga integrifolia</i> BuchHam. ex D.Don Lamiaceae	ISL-109327	Kauri booti	Herb	Leaves, stem	Decoction	Jaundice	1–2 g of dried leaves is boiled in water. The decoction prepared is taken in early morning before breakfast to treat jaundice.	Glycosides, terpenoids [106]	0.0 10.0
<i>Amaranthus viridis</i> L. Amaranthaceae	ISL-115671	Ganhar	Herb	Leaves	Decoction	Anemia	Leaves of plant are boiled in water for 1 h to make decoction at slow heat. Half cup of decoction is then taken once a day in case of anemia.	Tannins, flavonoids, glycosides [107]	0.03 0.13
<i>Arnebia benthamii</i> (Wall. ex G.Don) I.M.Johnst. Boraginaceae	ISL-94123	Ghaozban	Herb	Root	Теа	Pneumonia, <b>flu</b>	Tea is prepared from roots of plant and taken three times a day in case of pneumonia.	Phenolics, steroids [108]	0.05 0.09
Bauhinia variegate L. Fabaceae	ISL- 54078	Kachnar	Tree	Leaves, flowers	Infusion	Inflammation	Leaves and crushed flowers are soaked in water for 2 days then filtered. Hot water is poured over this filtrate which is used against inflammation.	Alkaloids, saponins, phenolics, tannins, saponins [109]	0.03 0.15
<i>Berberis lycium</i> Royle. Berberidaceae	ISL-108676	Sumbal	Shrub	Fruit, root	Infusion, juice, decoction	Cough, <b>jaundice</b> , Sore throat	Grinded root bark mixed with water, and sugar is taken before sleeping in sore throat and pain Juice of fruit is used in gum troubles.	Phenolic, flavonoids [110]	0.05 0.11
<i>Bergenia ciliata</i> (Haw.) Sternb. Saxifragaceae	ISL 100171	Batwaya	Herb	Rhizome	Infusion	Earache, <b>muscular</b> pain	Rhizome is grinded and 1–2 teaspoon of powder is infused in boiling water which is taken before breakfast for muscular pains.	Alkaloids, flavovoids, phenolics, glyscosides saponins [111]	0.1 0.14

Scientific name	Voucher no in Pakistan NH	Local name	Life form	Plant part used	Administration	Disease treated††	Preparation mode	Active constituents [literature reference]	UV RFC
<i>Cannabis sativa</i> L. Cannabaceae	ISL-101521	Bhang	Herb	Leaves	Beverage	Mental relief	Leaves and flowering tops are mixed with milk with addition of sugars and almonds to make drink sardai which helps in mental relaxation.	Terpenes, flavonoids [112]	0.02 0.08
Carissa spinarum L. Apocynaceae	ISL-22557	Granda	Shrub	Leaves	Infusion	Jaundice	Infusion of leaves is taken orally in early morning to treat jaundice.	Flavonoids [113]	0.04 0.05
<i>Chnysojasminum humile</i> (L.) Banfi Oleaceae	ISL-116143	Chambeli	Shrub	Root	Decoction	Ringworm	Roots are boiled in water. Decoction obtained is cooled for 10–15 min and then consumed orally in case of ringworm.	Glucoside, phenolics [114]	0.07 0.2
Cichorium intybusl. Asteraceae	ISL-116352	Handh	Herb	Flowers, leaves, root	Decoction	Bronchial disorders	2–3 g of flowers and leave's material is boiled in water and given orally at least once in a day to get ease in respiratory disorders.	Alkaloids, flavonoids, saponins [115]	0.02 0.08
<i>Conydalis incisa</i> (Thunb.) Pers. Papaveraceae	ISL-116140	Papra	Herb	Whole plant	Decoction, juice	Fever, blood purifier	Ground plant material is taken, and water is added in it. The juice is then extracted which is used to relieve fever.	Tannins, alkaloids [116]	0.06 0.07
<i>Cymbopogon</i> <i>citratus</i> (DC.) Stapf Poaceae	ISL 48939	Serai	Shrub	Leaves	Теа	Stomach disorders, headache	Leaves are infused in hot water for 20 min to make tea which is given to treat stomach pain.	Alkaloids, saponins, tannins [117]	0.13 0.09
Cynoglossum lanceolatum Forssk Boraginaceae	ISL-196130	Lainda	Herb	Root	Decoction	Joint pain	Decoction of root is taken for rheumatic disorders.	Alkaloids, flavonoids, triterpenes [118]	0.04 0.16
<i>Diospyros lotus</i> L. Ebenaceae	ISL-68699	Kala Amlook	Tree	Fruit	Juice	Stomach disorders	Juice of fruit is extracted and consumed in case of stomach problems.	Tannins, alkaloids [119]	0.05 0.35
<i>Ephedra gerardiana</i> Wall. ex Stapf Ephedraceae	ISL-67687	Asmanipoda	Herb	Root	Decoction	Joint pain	Roots decoction is taken twice a day to treat rheumatism.	Alkaloids, tannins, glycosides [120]	0.03 0.23
† <i>Euphorbia illirica</i> Lam. Euphorbiaceae	ISL-68688	Kankoli	Shrub	Leaves	Infusion	Urinary disorders	Leaves are infused in hot water and taken orally to help treat urinary problems.	Alkaloids, flavonoids [121]	0.01 0.07
<i>Euphorbia</i> <i>prostrata</i> Aiton Euphorbiaceae	ISL-65674	Hazardaani	Herb	Stem	Decoction	<b>Dysentery</b> , diarrhea	Stem is chopped into pieces and boiled in water then cooled for 1 h. Decoction is given orally after intervals to treat dehydration problems.	Tannins, glycosides [122]	0.08 0.13
† <i>Fagonia cretica</i> L. Zygophyllaceae	ISL 47236	Temaan	Shrub	Leaves	Infusion	Cough	Infusion of leaves is taken to get relief from cough with regular intervals of hours.	Terpenoids, saponins [123]	0.02 0.07
† <i>Fagopyrum</i> <i>esculentum</i> Moench Polygonaceae	ISL-116233	Hulla	Herb	Root	Juice	Fever	Juice of root is taken in case of fever.	Glucosides, tannins [124]	0.04 0.13

HerbSeedsDecoction, infusionHerbLeaves, fruitJuiceHerbLeaves, fruitJuiceHerbRootJuiceHerbRootDecoctionHerbLeavesDecoction </th <th></th> <th>Voucher no in Pakistan NH</th> <th>Voucher no in Local name Pakistan NH</th> <th>Life form</th> <th>Plant part used</th> <th>Administration</th> <th>Disease treated††</th> <th>Preparation mode</th> <th>Active constituents [literature reference]</th> <th>UV RFC</th>		Voucher no in Pakistan NH	Voucher no in Local name Pakistan NH	Life form	Plant part used	Administration	Disease treated††	Preparation mode	Active constituents [literature reference]	UV RFC
3BudhameeaHebLawes, fuelMeorchaidMeorchaidPeronds, [1,3]PashatibledHebRowesResolvene in a day in case of meritural planPeronds, [1,3]PashatibledHebRowesBood toxicBood toxicCoccritor of lowers are and lowers are meritural planPeronds, [1,3]PashatibledHebRowesTealRowens are and lowers are meritural planPeronds, [1,3]JohLadrunHebRowTealRowens are boled with water plant the moning for training plant plan.Peronds, [1,3]JohLadrunHebRowDecoction of toxic consumed to lower the plant plan.Peronds, [1,3]ShookerHebRootDecoction of root is consumed to lower the plant plan.Peronds, [1,3]PernariShookHebBoodPersure.Malots,ShookerHebShookDecoction of root is consumedStroks,PernariShookLanderDecoction of root is consumedStroks,PernariShookLeavesDecoction of root is consumedStroks,JanaShookLeavesDecoction of root is consumedStroks,JanaShookBalaDecoction of root is consumedStroks,JohLadrunHebLeavesDecoction of root is consumedStroks,JanaShookBalaBoodBalaDecoction of root is consumedStroks,JohBalaShookBeodrin areaConsolve,Malots,		ISL 103476	Sonf	Herb	Seeds	Decoction, infusion	Stomach disorders, diarrhea	10 g seeds boiled in 100 ml water and decoction prepared which is used to cure stomachache and diarrhea.	Glucoside, saponins, alkaloids [125]	0.09 0.17
Partnehled     Heb     Levels     Deoction     Bood torxis     Perrolis values and flowers are prevaled and powers and po		ISL-106789	Budhamewa	Herb	Leaves, fruit	Juice	Menorrhagia	Juice of leaves is extracted and taken at least once in a day in case of menstrual pain.	Phenolics, Flavonoids [126]	0.05 0.17
5   Ratarjote   Heb   Fower   Tea   Rheumation   Foreres are bolied with water and motive reaction for reaction priorition is stated in the moning for reaction pressure.   Steroids		ISL-67293	Pashanbhed	Herb	Leaves, flower	Decoction	Blood tonic	Decoction of leaves and flowers are used as a blood purifier.	Phenolics, flavonoids and proanthocyanidins [127]	0.04 0.2
Biodod pressure.     Biodod pressure.     Biodod pressure.     Biodod pressure.     Maloids, fi203       Bi-97338     Shoonkar     Herb     Root     Decoction <b>Dostines</b> Biodod pressure.     Biodod pressure.     Biodod pressure.     Biodod pressure.     Biodod pressure.     Bionolds (120)       Bi-197338     Shoonkar     Herb     Root     Decoction <b>Descriton Descriton Descriton</b> Bioloddes <b>Descriton</b> Bioloddes <b>Descriton</b> Bioloddes <b>Descriton Descriton Descriton</b> <		ISL-101166	Ratanjote	Herb	Flower	Tea	Rheumatism	Flowers are boiled with water and mixture is stained. This tea is taken in the morning for treating joint pain.	Steroids, coumarins [128]	0.03 0.09
St-07938ShoonkarHerbRootDecoction <b>Cysentery:</b> diarrheaDecoction of root is consumed and is given to treat diarrhea woo and is given to treat diarrhea woo given set at diarrhea given set at diarrhea 		ISL- 96899	Ladrun	Herb	Root	Juice	Blood pressure, gastric diseases		Alkaloids, flavonoids [129]	0.08 0.11
Ist-16965   Peemar   Shub   Leaves   Juice   Diarthea   Alkaloids, approsides, approximations   Status   Diarthea two   Alkaloids, approsides, approsides, approsides, approximations     Ist 13237   Balkar   Shub   Leaves   Decoction   Bronchial disorders.   Alkaloids, approsides, approsides, approximations   Alkaloids, approsides, approsides, approximations     Ist 13237   Balkar   Shub   Leaves   Decoction   Bronchial disorders.   Alkaloids, approsides, approsides, approsides, approximations     Ist 1327   Balkar   Herb   Leaves   Decoction   Bronchial disorders.   Alkaloids, approsides, approximation.     Ist 16961   Herb   Leaves   Decoction   Bronchial disorders.   Alkaloids, approsides, approsides, approsides, approximation.     Ist 16629   Chara   Herb   Leaves   Decoction propriet in vater.   Alkaloids, favonoids, approsides, approximation.   Alkaloids, favonoids, approsides, approsides, approximation.     Ist 16629   Foula   Herb   Leaves   Decoction is prepared and		ISL-97938	Shoonkar	Herb	Root	Decoction	<b>Dysentery</b> , diarrhea	Decoction of root is consumed orally in case of chronic dysentery or diarrheal bleeding.	Sterols, terpenoids [130]	0.04 0.09
ISL 13237BaikarShrubLeavesDecoction <b>Brochial</b> Decoction of leaves is taken to give diseasesAlkaloids, tamins [132]ISL-40456JanglidodalHerbLeavesDecoction <b>Brochial</b> DecoctionBranchialAlkaloids, tamins [132]ISL-40456JanglidodalHerbLeavesDecoction <b>Influenza</b> 5 g of leaves are boiled in water. Decoction prepared is cooled and put into bottle. This is used from time to time in case of flu and cold.Alkaloids, alkaloids, alkaloids, terpenes [133]ISL 16961CharaHerbLeavesDecoction <b>Malaria</b> Decoction is pepared and consumed in case of malaria.Sterols, flavonoids, [134]ISL 16029PodinaHerbLeavesDecoction <b>Constined</b> Sterols, in case of malaria.Alkaloids, flavonoids, flavonoids, [134]ISL 116029PodinaHerbLeavesDecoctionDiarrhea, water and taken in case of constipation.Alkaloid, flavonoids, flavonoids, flavonoids, flavonoids, mater and vomiting.ISL 116029PodinaHerbLeavesDiarrhea, water and taken in case of diarrheaAlkaloid, flavonoids, flavonoids, flavonoids, flavonoids, 		ISL-16965	Peemar	Shrub	Leaves	Juice	Diarrhea	Leaves juice is extracted with water and is given to treat diarrhea two times a day.	Alkaloids, glycosides, flavonoids, terpenoids, anthraquinones [131]	0.04 0.05
ISL-40456JanglidodalHerbLeavesDecoctionInfluenza5 g of leaves are boiled in water. Decoction prepared is cooled and put into bottle. This is used from time to time in case of flu and cold.Flavonoids, alkaloids, alkaloids, alkaloids, time to time in case of flu and cold.ISL 16961CharaHerbLeavesDecoctionMalariaDecoction is prepared and consumed in case of malaria.Flavonoids, alkaloids, alkaloids, flavonoids [134]ISL 116029PodinaHerbLeavesDecoctionConstinationConsumed in case of constipation.ISL 116029PodinaHerbLeavesInfusionConsumed in case of constipation.Alkaloid, flavonoids, saponin [135]ISL 116029PodinaHerbLeavesDirarhea, wonting, and voniting.Dirarhea in case of constipation.Alkaloids, flavonoids, flavonoids, flavonoids, flavonoids, flavonoids, flavonoids, flavonoids, flavonoids, 		ISL 13237	Baikar	Shrub	Leaves	Decoction	Bronchial diseases	Decoction of leaves is taken to give ease in cough and bronchial disorders.	Alkaloids, tannins [132]	0.03 0.07
ISL 16961 Chara Herb Leaves Decoction Malaria Decoction is prepared and consumed in case of malaria. Sterols, flavonoids [134]   ISL 66146 Sonchal Herb Leaves Decoction Constituentia. Malaria, flavonoid, flavonoid, flavonoid, flavonoid, flavonoid, consumed in case of constituentia. Alkaloid, flavonoid, saponin [135]   ISL 116029 Podina Herb Leaves Infusion Diarrhea, water and taken in case of diarrhea, water and taken in case of diarrhea, water and taken in case of diarrhea, cardiac glycosides and vomiting. Alkaloids, flavonoids, flavonoids, flavonoids, flavonoids, flavonoids, water and taken in case of diarrhea	0.1	ISL-40456	Janglidodal	Herb	Leaves	Decoction	Influenza	5 g of leaves are boiled in water. Decoction prepared is cooled and put into bottle. This is used from time to time in case of flu and cold.	Flavonoids, alkaloids, terpenes [133]	0.03 0.17
SonchalHerbLeavesDecoctionConstipationLeaves boiled in water are frequentlyAlkaloid, flavonoid,RodinaHerbLeavesInfusionDiarrhea,Dried leaves are infused in boilingAlkaloids, flavonoids,PodinaHerbLeavesInfusionDiarrhea,Dried leaves are infused in boilingAlkaloids, flavonoids,waterwater and taken in case of diarrheatannins, phenols,and vomiting.tannins, phenols,		ISL 16961	Chara	Herb	Leaves	Decoction	Malaria	Decoction is prepared and consumed in case of malaria.	Sterols, flavonoids [134]	0.04 0.09
Podina Herb Leaves Influsion Diarrhea, Dried leaves are inflused in boiling Alkaloids, flavonoids, nonoids, nonoids		ISL 66146	Sonchal	Herb	Leaves	Decoction	Constipation	Leaves boiled in water are frequently consumed in case of constipation.	Alkaloid, flavonoid, saponin [135]	0.02 0.12
		ISL 116029	Podina	Herb	Leaves	Infusion	Diarrhea, <b>vomiting</b>	Dried leaves are infused in boiling water and taken in case of diarrhea and vomiting.	Alkaloids, flavonoids, tannins, phenols, cardiac glycosides [136]	0.06 0.07

Scientific name	Voucher no in Pakistan NH	Local name	Life form	Plant part used	Administration	Disease treated††	Preparation mode	Active constituents [literature reference]	UV RFC
<i>Mentha longifolia</i> (L.) Huds. Lamiaceae	ISL 116056	Babri	Herb	Leaves, Flower	Tea	Abdominal diseases, <b>vomiting</b> , nausea	Leaves are dried and then boiled with water to make tea which is used in vomiting.	Terpenoids, flavonoids [137]	0.07 0.21
<i>Morus alba</i> L. Moraceae	ISL-10625	Chitta toot	Tree	Bark	Decoction	Asthma	Bark is chopped into pieces, boiled in water and decoction is given to get relief in severe cough.	Phenolics, flavonoids [138]	0.03 0.09
<i>Morus nigra</i> L. Moraceae	ISL-10697	Kala toot	Tree	Fruit	Decoction	Throat pain	Fruit decoction is prepared and gargled in sore throat.	Phenolics, flavonoids [138]	0.05 0.17
† <i>Muehlenbeckia</i> <i>hastulata</i> (Sm.) I.M. Johnst. Polygonaceae	ISL-97865	KhattaHulla	Herb	Leaves	Juice	Bleeding	10–15 g leaves are put in water for 2 h. Juice obtained is taken in case of internal bleeding.	Anthraquinones [139]	0.03 0.11
Nerium oleander L. Apocynaceae	ISL-47361	Gandeera	Herb	Leaves	Decoction	Stomach ailments, <b>constipation</b>	Half kg branches boiled in 2 L of water for 2 h in order to make decoction. Two teaspoon of this decoction used daily for constipation and stomach pain.	Tannins, saponins, terpenoids [140]	0.1 0.15
<i>Ocimum basilicum</i> L. Lamiaceae	ISL 16251	Neazbu	Herb	Whole plant	Juice	Stomach diseases	Juice of plant is consumed in case of stomach disorders.	Phenolics [141]	0.04 0.07
<i>Oenothera rosea</i> L Her. ex Aiton Onagraceae	ISL 10057	Jungligulab.	Herb	Leaves, stem	Infusion	Constipation	Plant material is infused in boiling water and taken in case of constipation.	Carbohydrates, tannins, saponins, and steroids [142]	0.04 0.15
<i>Olea europaea</i> (Wall. and G.Don) Cif. Oleaceae	ISL-116120	Kaahu	Tree	Leaves	Decoction	Toothache, <b>infections</b>	Decoction of leaves is prepared and used in gargling in toothache.	Flavonoids, tannins [143]	0.06 0.11
†Onopordum acanthium L. Asteraceae	ISL-98635	Kandyara	Herb	Leaves, stem	Decoction,juice	Ulcers	Stem decoction is preferably consumed to treat stomach ulcers.	Terpenoids [144]	0.02 0.12
<i>Onosma bracteata</i> Wall. Boraginaceae	ISL-95864	Gaozaban	Herb	Leaves	Decoction	Stomach disorders	Leaves infusion is consumed after regular intervals until get relief from stomachache.	Tannins, terpenoids, flavonoids [145]	0.04 0.09
<i>Oxalis corniculata</i> L. Oxalidaceae	ISL-38367	Khattibooti	Herb	Whole plant	Infusion	Stomach disorders	Whole plant powder is mixed in hot water with addition of sugar, stained, and given for stomach ailments.	Carbohydrates, glycosides, phenols [146]	0.02 0.12
<i>Paeonia emodi</i> Royle Paeoniaceae	ISL-91236	Mamaikh	Herb	Root	Decoction	Blood purification	Roots are boiled in water and taken as a remedy to purify blood.	Flavonoids, sterols, saponins [147]	0.02 0.35
<i>Periploca aphylla</i> Decne Apocynaceae	ISL-22591	Batta	Shrub	Bark	Decoction	Stomach disorders	Bark decoction is taken to give relief in stomach disorders.	Alkaloids, flovonoids, terpenoids [148]	0.02 0.13
<i>Persicaria alpine</i> (AII.) H.Gross Polygonaceae	ISL-106743	Masloon	Herb	Seeds	Infusion	<b>Diarrhea</b> , fever	Seeds are infused in water. The mixture is stained and kept in a bottle. This mixture is consumed daily in case of fever.	Terpenoids, flavonoids [148]	0.1 0.15

Rashid et al. Journal of Ethnobiology and Ethnomedicine (2018) 14:16

Scientific Voucher no in Local name Life Plant part Adm	Voucher no in	Local name	Life	Plant part	Administration	Disease	Preparation mode	Active constituents	UV RFC
name †Pimpinella diversifoliaDC.	Pakistan NH ISL 103476	Tarpakhi	Herb	used Leaves	Decoction	treated 11 Cough, <b>cold</b>	Leaves decoction is consumed in cough and cold.	linterature reference) Phenols, glucosides [149]	0.04 0.09
Apiaceae Punica granatum L. Punicaceae	ISL 87324	Daroona	Shrub	Fruit	Juice	Stomach ailments	Seeds are soaked in water for a day then filtered the mixture. Add sugar and taken twice to theat stomach aches	Alkaloids, flavonoids, tannins, saponins [150]	0.02 0.18
<i>Quercus oblongata</i> D.Don Fagaceae	ISL-10672	Reen	Tree	Bark	Decoction	Rectal disorders	Decoction is made by using ground bark powder and given for intestinal disorders.	Tannins, terpenoids, steroids, alkaloids [151]	0.05 0.17
Rheum australe D.Don Polygonaceae	ISL-98765	Chutial	Herb	Root	Decoction	Acidity	Roots are boiled in water and given orally to treat acidity.	Anthraquinones [152]	0.02 0.09
Rubus fruticosus L. Rosaceae	ISL-106878	Aakhray	Herb	Leaves, roots	Infusion, decoction	<b>Dysentery</b> , diarrhea, bleedings, whooping cough	Leaves are boiled in water and consumed in case of cough. Decoction of flowers is also consumed in dysentery.	Phenolics, tannins [153]	0.1 0.1
† <i>Smilax aspera</i> L. Smilacaceae	ISL-11624	Shogr	Herb	Whole plant	Decoction	Infection	Decoction of whole plant is prepared and cooled. It is used to treat infection.	Phenolics, flavonoids [154]	0.02 0.07
Solanum nigrum L. Solanaceae	ISL 112661	Kachmach	Herb	Leaves, flower, fruit	Juice	Rheumatism, cough, fever, <b>bronchitis</b> , diarrhea	The juice of the leaves can be used alone or with addition of honey to cure diarrhea and cough.	Alkaloids, saponins, tannins [155]	0.1 0.16
† Solanum surrattense Burm. f. Solanaceae	ISL-67895	Mokri	Herb	Leaves, fruit	Infusion	Body pain	Fruit peels are infused in water and consumed for a week to get relief from body pain.	Terpenes, phenolics, quinones [156]	0.01 0.21
† <i>Solanum</i> <i>virginianum</i> L. Solanaceae	ISL-10237	Ghanar	Herb	Leaves	Infusion	Skin diseases	Infusion of leaves is taken once in a day for skin diseases.	Alkaloids, flavonoids [156]	0.05 0.09
Sonchus asper (L.) Hill Asteraceae	ISL-10987	Dodhal	Herb	Leaves	Infusion	<b>Abdominal</b> diseases	Leaves infusion is taken in case of abdominal pain.	Steroids, glycosides, flavonoids [157]	0.02 0.13
<i>Swertia petiolata</i> D. Don Gentianaceae	ISL-33193	Chirayetta	Herb	Leaves, stem, root	Decoction	Ulcers, asthma, <b>urinary</b> disorders	Decoction of plant is given twice a day in case of urinary disorders.	Terpenoids, flavonoids, alkaloids [158]	0.16 0.12
Tagetes minuta L. Asteraceae	ISL-16983	Satbarga, Gainda	Herb	Leaves, flower	Juice	<b>Earache</b> and ophthalmic	Leaves and flowers juice is extracted with water and taken orally in case of earache.	Saponin, tannin, alkaloid [159]	0.13 0.13
Tamarindusindica L. Fabaceae	ISL-10045	Imli	Tree	Fruit	Infusion	Fibril diseases	Peels of fruit are infused in water and taken to treat fibril disorders.	Alkaloids, anthraquinone, glycoside [160]	0.04 0.17

Taraxacum officinaleISL-116231PeelibootiHerbLeavesFH.Wigg.AsteraceaeTrichodesmaIndicum (L) Sm.BoraginaceaeTrifolium repens L.Istana (L) Sm.BoraginaceaeTrifolium repens L.Istana jatamansiIst 123169ShatalHerbFabaceaeValeriana jatamansiIst 18643MurmaHerbValeriana jatamansiIst 11315JanglitambakuHerbVerbarcamVerbarcaeeVerbarcamVerbarcamValerianis L.Ist 114005NeelguHerbVerbarcaeeValerianis L.Ist 114005VerbarcaeeValerianis L.Ist 114005VerbarcaeeValerianis L.Ist 114005VerbarcaeeValerianis L.Ist 114005VerbarcaeeValerianis L.Ist 114005VerbarcaeeValerianis L.Ist 114005Valerianis L.Ist 114005Valerianis L.Ist 114005Valerianis L.Ist 114005Ist 114	ŵ	treated††		[literature reference]	
ChotaKulfa Herb Shatal Herb Murma Herb Janglitambaku Herb Neelgu Herb Banafsha Herb Daakh Climber		Decoction <b>Constipation</b> , jaundice	Leaves are boiled in water and consumed to treat constipation.	Glucosides, terpenoids, tannins [161]	0.04 0.13
Shatal Herb Murma Herb Janglitambaku Herb Neelgu Herb Banafsha Herb Daakh Climber	Leaves Juice	e Eye infections, <b>dysentery</b>	Juice of leaves is taken with addition of sugar and salt as per taste to treat dysentery.	Steroids, terpenoids, lipids [162]	0.04 0.08
Murma Herb Janglitambaku Herb Neelgu Herb Banafsha Herb Daakh Climber	Flowers, Infi leaves, root	Infusion Fevers and <b>Ieucorrhoea</b>	In case of leucchorea the infusion of flowers and leaves is taken.	Flavonoids, steroids [163]	0.08 0.05
Janglitambaku Herb Neelgu Herb Banafsha Herb Daakh Climber		Decoction Headache	Decoction of 3-4 g of roots is consumed in case of headache.	Flavones, Glycosides [164]	0.03 0.14
Neelgu Herb Banafsha Herb Daakh Climber		Infusion Skin problems	Boiled water is poured over the leaves and kept for 2 h then taken orally for skin diseases and skin allergy.	Glycosides, flavonoids, terpenoids [165]	0.02 0.1
Banafsha Herb I Daakh Climber f		Decoction Joint pain	Decoction is prepared and taken once a day for rheumatic disorders.	Flavonoids, Glucosides, Phenolics [166]	0.06 0.14
ISL 59527 Daakh Climber		Decoction Respiratory disorders	Leaves are boiled in water and taken orally for respiratory disorders.	Alkaloids, sterols, flavonoids [167]	0.04 0.15
		e <b>Cough</b> , asthma	Fresh fruit juice is used directly in case of cough.	Alkaloids, flavonoids, saponins, tannins [168]	0.04 0.14
Zanthoxylum ISL 11640 Timber Shrub Seeds, I armatum DC. Rutaceae	Seeds, bark Infi	Infusion Indigestion, hemorrhoids, ulcers	Pour a cup of boiling water onto 1–2 teaspoonful of the bark+ fruit and let infuse for 10–15 min and used for stomach pain.	Anthraquinone, glycoside flavonoids [169]	0.04 0.15
Ziziphus nummularia ISL 11625 Beri, Jand Shrub Root (Burm.f.) Wight and Arn. Rhamnaceae		Infusion <b>Diabetes</b>	Boil 5–8 g of grinded root with 1 glass of water till volume of water reduced to half. It is used to cure diabetes.	Alkaloids, flavonoids, phenolics [170]	0.1 0.1

In column scientific name, species name starting with † indicates newly reported species. NH National Herbarium, UV use value, RFC relative frequency of citation.

Species	UV	Gender <sup>†</sup> : male		
		Estimate	SE	<i>p</i> value
Valeriana jatamansi Jones ex Roxb.	0.2196	- 0.881	0.381	0.021
Isodon rugosus (Wall. ex Benth.) Codd	0.0980	_	_	-
Onopordum acanthium L.	0.0392	-	-	-
Acacia nilotica (L.) Willd. ex Delile	0.0275	-	-	-
Viola canescens Wall.	0.0275	_	_	-
Rubus fruticosus auct. (L.)	0.0235	-	-	-
Leucas cephalotes (Roth) Spreng.	0.0235	-	-	-
Mentha arvensis L.	0.0235	_	-	-
Achillea millefolium L.	0.0196	-	-	-
Persicaria alpina (All.) H. Gross	0.0196	-	-	-
Fagopyrum esculentum Moench	0.0196	-	-	-
Solanum nigrum L.	0.0196	-	-	-
Ziziphus nummularia (Burm.f.) Wight and Arn	0.0196	-	_	-
Morus alba L.	0.0196	-	-	-

**Table 3** Relationship between uses of the 14 species with the highest UV and gender and age of informants: summary of the Poisson GLM (SE = standard error, – absent from the parsimonious model)

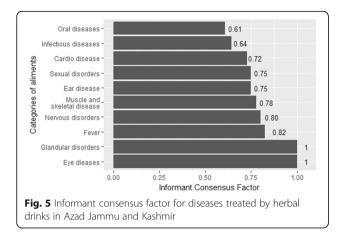
<sup>†</sup>Female taken as reference

Age- and gender-related knowledge of plants used for HDs Several informants' socio-cultural and demographic characteristics, in particular gender and age, are correlated with plant knowledge [32, 33]. Such a relationship formally known as the age, gender, and dynamics of knowledge hypothesis [28] is specific to the type of knowledge studied but is also context-specific [28]. Whereas some authors found that men are more knowledgeable than women [45, 65], others found the contrary, especially where women served as the primary healthcare providers in their families [34, 66]. Similarly, older people tend to have greater knowledge of the local

medicinal flora [34, 67] because the accumulation of medicinal plant knowledge is a life-long process [32]. Here, we found no evidence for either quantitative or qualitative differences between men and women or between the two generations considered (<40 years,  $\geq$  40 years). The lack of difference between men and women was also reported in the Sahelian zone of Africa [68] and may reflect the fact that both men and women are equally involved in health-related issues not only at a household level but also at a community level. However, the lack of difference among generations may be because HDs are common practices in the region and are

Table 4 Disease categories treated by herbal drinks

Diseases	Local names of diseases	Relative frequency of citations (%)
Gastrointestinal (GIT) diseases	Aantoonkebemaryaan	17.43
Respiratory diseases	Tanafsibemaryaaan	12.60
Fevers	Bukhaar	9.92
Nail, skin, and hair disorders	Jildi bemaryaan	8.58
Ear, nose, eye diseases	Kann, naak,aankhkebemaryaan	8.04
Glandular disorders	Ghadoodibemaryaan	7.51
Nervous disorders	Aasabibemaryaan	6.97
Sexual diseases	Jinsibemaryaan	6.97
Cardiovascular diseases	Qalbibemaryaan	6.43
Muscle and skeletal disorders	Pathoonkebemaryaan	6.17
Urinary disorders	Faazlatibemaryaan	3.49
Oral diseases	Moonhkebemaryaan	3.22
Infectious diseases	Wabaiamraaz	2.68



accessible to everyone including youngers or because our sample did not include enough younger informants to capture such a trend. (All informants were aged at least 22 years, and only 17 informants were between 22 and 29 years).

#### Treated disorders, plant part used, and forms of uses

The people of Azad Jammu and Kashmir used HDs against 13 diseases. The finding that GIT diseases, respiratory diseases, and fevers were the most cited may suggest that these disorders are the most frequent in the study area. Different plant parts are used in treating various ailments depending on the type and condition of ailment treated. These plant parts are reported to accumulate a variety of phytochemicals that are important for treatment of various disorders by local communities of people [69, 70]. Leaves were found to be the most used plant part likely because leaves are easy to collect as compared to other plant parts [71] but also because leaves possess chemical constituents in larger quantities, which may be responsible for medicinal properties [72]. This information is in accordance with studies conducted in different regions of Pakistan [73, 74]. After leaves, roots, which are also known to possess high concentrations of chemicals [75, 76], were the second most used plant part in this study. The main form of preparation reported by informants was decoction. Decoctions are easier to prepare because plant parts are only to be boiled with water [73]. Mostly, fresh plant parts are preferably used in preparation of HDs. Informants reported that drying the plant parts may cause their efficacy to decrease because the ingredients present are damaged to some extent. Both modes of preparation and prescriptions are commonly used in traditional herbal medicine, and similar results have been presented in previous ethnobotanical records that were carried out in the study area [77-80].

The medicinal HDs reported in this study for treatment of different diseases can also be exploited further for their pharmacological and phytochemical properties. Previous ethno-botanical studies conducted in various parts of the study area also reported recurrent practice of using medicinal plants against GIT ailments [38, 81]. Other conspicuous disorders cured by medicinal HDs include cardiovascular diseases, ear, nose, and eye diseases, glandular disorders, infectious diseases, muscle and skeletal disorders, nervous disorders, oral diseases, sexual diseases, and urinary disorders. The lowest cited ailments in this study were urinary disorders suggesting a weak prevalence of urinary problems in the study area. One of supporting reasons may be that people living in villages mostly use spring water or water from wells, which is clean from many impurities, so they have less chance of developing kidney or urinary problems. A number of disorders have been reported from the study area that are treated using medicinal HDs, and this could be attributed to lack of health facilities in remote and high-altitude areas.

In the present study, medicinal plants used as HDs were reviewed for the presence of different phytochemicals reported in previous literature (see Table 2, column "Active constituents"). Almost all the plants had been reported earlier for their one or more phytochemical compounds indicating their significance in medicinal treatments. The highest number of phytochemicals was reported for Bauhinia variegata, Bergenia ciliata, Isodon rugosus, Mentha arvensis, Oenothera rosea, Punica granatum, and Vitis vinifera. This information would be helpful in authenticating the use of these species as herbal drugs in curing various ailments and could be explored for their detailed phytochemical, biological, and pharmacological aspects to facilitate the scientific community in new drug discovery [82]. Flavonoids and alkaloids were reported in most of the HD species, indicating their significance. Flavonoids have been reported for their significant effects against many ailments and disorders such as inflammation, allergy, and thrombic disorders [83]. The presence of alkaloids could be related to the indication of cytotoxic, antibacterial, and analgesic properties in plants [84]. Pharmaceutical ethnobotanical studies are still very useful for identifying novel or scarcely reported medicinal uses of plants, which could provide the foundation for new drugs synthesis [85].

The values of ICF per disorder suggested that relatively few species were used for each ailment category, with only one species, namely, *Quercus oblonga*, used for glandular disorders (disorders cited by 7.51% of informants) and only one other, namely, *Tagetes minuta*, for eye diseases (disorders cited by 8.58% of informants). Infectious diseases (ICF = 0.64) and oral diseases (ICF = 0.61) had the lowest ICF indicating a more diverse use of plant species compared to other disease categories. Based on the utilitarian redundancy model, species sharing the same therapeutic function are redundant and are predicted to experience a reduced use-impact because the

use pressure is diffused across a greater number of species [86]. Thus, all things being equal, the loss or rarefaction of one species in ailment categories with lower ICF is predicted to have little overall effect on the ethnomedicinal practices in the region [87]. On the contrary, particular conservation attention should be paid to the single species used for eye diseases and glandular disorders.

### Most used species: medicinal uses and gender and generation effects

The top five most used species for HDs were V. jatamansi, I. rugosus, O. acanthium, A. nilotica, and V. canescens. Their high UV may be due to their easy accessibility, availability, wide distribution in the area, and the strong ethnic culture to use these plants for medicinal purposes [88]. The medicinal and socio-economic importance of these species has been highlighted by many previous studies including ethno-pharmacology prospections in the Himalayan region. V. jatamansi is a well-known medicinal species in Asia [89, 90]. The species is used in several Ayurvedic preparations and is known to cure obesity, skin diseases, insanity, epilepsy, and snake poisoning [91]. The essential oil and extract of the species is used in the flavoring, pharmaceutical, and fragrance industries, and about 30 products are commercially available [91]. I. rugosus is extensively used as TM for the management of various types of pain including tooth ache, gastric pain, abdominal pain, ear ache, and generalized body pain [92, 93]. O. acanthium has application in medical practice as a bactericide, cardiotonic, and hemostatic agent, is used against hypotonicity [94, 95], and is a great bio-oil source [96]. O. acanthium is sometimes sold as an ornamental plant and has reportedly been used to treat cancers and ulcers and to diminish discharges of mucous membranes [96].

*A. nilotica* is a widespread multipurpose tree used extensively for the treatment of various diseases, e.g., colds, bronchitis, diarrhea, dysentery, biliousness, bleeding piles, and leukoderma [97], and its bioactivity has been proven by many studies [94, 98]. *V. canescens* is commonly used as TM in the north-west Himalaya for the treatment of protozoan infections and fever including malaria [21], and its anti-malarial activity was proven by Verma, Dua [99].

A significant relationship of the UV with gender was found for only 1 species out of the top 14 most used species, namely, for *V. jatamansi*. This finding corroborates the hypothesis that the effect of gender and age category on the medicinal uses of plant species is species-specific and context-specific [28].

#### Novelty and added value for the study region

The comparison of species reported in the present study with those in previous literature of the same region revealed 17, i.e., 22%, new species used as HD species including Adiantum venustum D. Don, Euphorbia illirica Lam., Fagonia cretica L., Fagopyrum esculentum Moench, Gerbera gossypina Royle, Geum adnatum Wall., Isodon rugosus (Wall. ex Benth.) Codd, Laphangium affine (D.Don) Tzvelev, Leucas cephalotes (Roth) Spreng, Muehlenbeckia hastulata (Sm.) I.M. Johnst., Onopordum acanthium L., Pimpinella diversifolia DC., Smilax aspera L., Solanum surattense Burm. f., Solanum virginianum L., and Vitis vinifera L. This could be linked to the fact that TM is a dynamic system and is based on a recurrent trial and error process that is transmitted across generations and guides further use of plants [100, 101].

#### Implications for public health and environmental policies

From the results provided, GIT disorders (stomach related health problems) and respiratory disorders (cough, bronchitis) were the most prevalent health problems in the study area. Stomach disorders probably spread in these areas due to malnutrition and unhygienic use of food stuffs. Respiratory problems can be attributed to the high altitude of the study area, where the air is cold. People traditionally use food medicines to treat such diseases, which in many cases are quite effective. Therefore, the present findings suggest that public-health administrators should devise some health policies regarding the general health problems in the study area and the TM practiced by the indigenous community of the area as part of their primary healthcare.

#### Conclusion

Recently, the utilization of medicinal plants has gained much attention due to their fewer side effects as herbal remedies. The study area has a diversity of medicinal plants, which are still used against many ailments, but there is lack of traditional knowledge transfer among the new generation. From ancient times, the use of hot watery infusions made from wild or cultivated plants have been employed as a remedy for a number of ailments. In present study, 72 medicinal plants used as HDs (decoction, infusion, tea, juices) for curing various ailments were documented. The most preferred form of utilization was decoction, and herbs were the dominant life form exploited. Leaves were used mostly in preparation of medicinal HDs. The key informants were mostly male between 40 and 50 years old, and some herbalists also provided the required information. The wealth of original knowledge obtained from the present work strengthens the significance of expanding the study to other parts of the study area. The therapeutic uses of the HDs provided basic data for further research focused on phytochemical and pharmacological studies and conservation of the most important species.

#### Abbreviations

ANOSIM: Analysis of similarities; GLM: General linear model; HD: Herbal drink; ICF: Informant consensus factor; RFC: Relative frequency of citation; TM: Traditional medicine; UV: Use value

#### Acknowledgements

The authors warmly thank local communities of the study area for giving appropriate and valuable information about utilization of herbal drinks as a remedy for various ailments.

#### Funding

There was no funding.

#### Availability of data and materials

The datasets used and/or analyzed during the current study are available from the corresponding author on reasonable request.

#### Consent to participate

Not applicable.

#### Authors' contributions

KM, MA, and MZ conceived the work with contributions from RCG and VKS. NR carried out the field surveys and data collection.NR, MZ, KM, and VKS processed the data and performed the statistical analyses. NR, RCG, MZ, and KM drafted the manuscript. RCG, MA, and VKS revised the manuscript critically to its present form. All authors read the final manuscript and agreed to its submission.

#### Ethics approval

For collection of plant material, field studies were conducted in accordance with Pakistan legislation. Vouchers of plant collected were deposited in the National Herbarium, Islamabad, Pakistan. Authors comply with the IUCN Policy Statement on Research Involving Species at Risk of Extinction and the Convention on the Trade in Endangered Species of Wild Fauna and Flora.

#### Consent for publication

Not applicable.

#### Competing interests

The authors declare that they have no competing interests.

#### **Publisher's Note**

Springer Nature remains neutral with regard to jurisdictional claims in published maps and institutional affiliations.

#### Author details

<sup>1</sup>Department of Botany, Mirpur University of Science and Technology, Mirpur, Azad Kashmir, Pakistan. <sup>2</sup>Laboratoire de Biomathématiques et d'Estimations Forestières, Faculty of Agronomic Sciences, University of Abomey-Calavi, 04BP 1525 Cotonou, Benin. <sup>3</sup>Department of Plant Sciences, Quaid- I-Azam University, Islamabad, Pakistan.

#### Received: 9 May 2017 Accepted: 12 February 2018 Published online: 21 February 2018

#### References

- 1. Grundy, C., et al., WHO global atlas of traditional, complementary and alternative medicine. 2005.
- Gogoi B, Dutta M, Mondal P. Various ethno medicinal plants used in the preparation of Apong, a traditional beverage use by mising tribe of upper Assam. J Appl Pharm Sci. 2013;3(4):S85.
- 3. WHO, WHO traditional medicine strategy 2002–2005. 2002.
- 4. Chen S, et al. A renaissance in herbal medicine identification: from morphology to DNA. Biotechnol Adv. 2014;32(7):1237–44.
- 5. Chevallier, A., Encyclopedia of herbal medicine. 2016: Penguin.
- Sewell RD, Rafieian-Kopaei M. The history and ups and downs of herbal medicine usage. J HerbMed Pharmacol. 2014;3(1):1–3.
- Alves, R.R.N., G.G. Santana, and I.L. Rosa, The role of animal-derived remedies as complementary medicine in Brazil, in Animals in traditional folk medicine. 2013, Springer. p. 289–301.

- Chellappandian M, et al. Documentation and quantitative analysis of local ethnozoological knowledge among traditional healers of Theni district, Tamil Nadu, India. J Ethnopharmacol. 2014;154(1):116–30.
- Martínez GJ. Use of fauna in the traditional medicine of native Toba (qom) from the Argentine Gran Chaco region: an ethnozoological and conservationist approach. Ethnobiol Conservation. 2013;2
- Williams VL, Whiting MJ. A picture of health? Animal use and the faraday traditional medicine market, South Africa. J Ethnopharmacol. 2016;179:265–73.
- Wijenayake A, et al. The role of herbometallic preparations in traditional medicine–a review on mica drug processing and pharmaceutical applications. J Ethnopharmacol. 2014;155(2):1001–10.
- 12. Wu M-L, et al. Lead, mercury, and arsenic poisoning due to topical use of traditional Chinese medicines. Am J Med. 2013;126(5):451–4.
- Shipley GP, Kindscher K. Evidence for the Paleoethnobotany of the Neanderthal: a review of the literature. Scientifica. 2016;2016
- 14. Solecki RS. Shanidar IV, a Neanderthal flower burial in northern Iraq. Science. 1975;190:880–1.
- Samant SS, Dhar U, Palni LMS. Medicinal Plants of Indian Himalaya. 1998: Gyanodaya Prakashan. Almora: Pant Inst. of Himalayan Environment and Development; 1998. p 163
- Shinwari ZK. Medicinal plants research in Pakistan. J Med Plants Res. 2010; 4(3):161–76.
- 17. Baquar, S.R., Medicinal and poisonous plants of Pakistan. Medicinal and poisonous plants of Pakistan., 1989.
- Qureshi RA, et al. Indigenous medicinal plants used by local women in southern Himalayan regions of Pakistan. Pak J Bot. 2009;41(1):19–25.
- 19. Shinwari MI, Khan MA. Folk use of medicinal herbs of Margalla hills national park, Islamabad. J Ethnopharmacol. 2000;69(1):45–56.
- 20. Shinwari ZK, Gilani SS. Sustainable harvest of medicinal plants at Bulashbar Nullah, Astore (northern Pakistan). J Ethnopharmacol. 2003;84(2):289–98.
- Haq F, Ahmad H, Alam M. Traditional uses of medicinal plants of Nandiar Khuwarr catchment (district Battagram), Pakistan. J Med Plants Res. 2011;5(1):39–48.
- Hamayun M, Khan MA, Begum S. Marketing of medicinal plants of Utror-Gabral valleys, swat, Pakistan Ethnobotanical Leaflets. 2003;2003(1):13.
- Hamayun M, et al. Folk medicinal knowledge and conservation status of some economically valued medicinal plants of district swat, Pakistan Lyonia. 2006;11(2):101–113.
- Shaheen S, et al. Ethnopharmacological And Systematic Studies Of Selected Medicinal Plants Of Pakistan. Pak J Sci. 2014;66(2):175–180.
- Shinde VM, et al. Application of quality control principles to herbal drugs. Int J Phytoremediation. 2009;1(1):4–11.
- 26. Sõukand R, et al. Plants used for making recreational tea in Europe: a review based on specific research sites. J Ethnobiol Ethnomed. 2013;9(1):58.
- Ahmad M, et al. Ethnopharmacological survey on medicinal plants used in herbal drinks among the traditional communities of Pakistan. J Ethnopharmacol. 2016;184:154–86.
- 28. Gaoue OG, et al. Theories and major hypotheses in ethnobotany. Econ Bot. 2017:1–19.
- Moerman DE. Meaning, Medicine, and the "placebo effect". Vol. 28. 2002: Cambridge University Press Cambridge.
- Qureshi R, Bhatti GR, Memon RA. Ethnomedicinal uses of herbs from northern part of Nara desert, Pakistan. Pak J Bot. 2010;42(2):839–51.
- de Albuquerque UP, et al. The use of plants in the medical system of the Fulni-ô people (NE Brazil): a perspective on age and gender. J Ethnopharmacol. 2011;133(2):866–73.
- Hanazaki N, et al. Evidence of the shifting baseline syndrome in ethnobotanical research. J Ethnobiol Ethnomed. 2013;9(1):75.
- McCarter J, Gavin MC. Assessing variation and diversity of ethnomedical knowledge: a case study from Malekula Island, Vanuatu. Economic Botany. 2015;69(3):251–61.
- Torres-Avilez, W., P.M.d. Medeiros, and U.P. Albuquerque, Effect of gender on the knowledge of medicinal plants: systematic review and meta-analysis. Evid Based Complement Alternat Med, 2016. 2016.
- Abbasi MK, Zafar M, Khan SR. Influence of different land-cover types on the changes of selected soil properties in the mountain region of Rawalakot Azad Jammu and Kashmir. Nutr Cycl Agroecosyst. 2007;78(1):97–110.
- Ishtiaq M, et al. Medicinal plant diversity in the flora of Leepa Valley, Muzaffarabad (AJK), Pakistan. Afr J Biotechnol. 2014;11(13):3087–98.

- Amjad MS, Arshad M. Ethnobotanical inventory and medicinal uses of some important woody plant species of Kotli, Azad Kashmir, Pakistan. Asian Pacific J Trop Biomed. 2014;4(12):952–8.
- Khan M, et al. Ethnobotanical study about medicinal plants of Poonch valley Azad Kashmir. J Animal Plant Sci. 2012;22:493–500.
- Dagnelie, P., Statistique théorique et appliquée. Vol. 2. 1998: De Boeck Université.
- 40. Goodman, L.A., Snowball sampling. Annals Mathematical Stat, 1961: p. 148–170.
- Jain, S.K. and R.R. Rao, A handbook of field and herbarium methods. New Delhi: Today and Tomorrow's Printers and Publishers xvi, 157p.-Illus.. General (KR, 197700062), 1977.
- 42. Ethnobiology, I.S.o., International Society of Ethnobiology Code of Ethics (with 2008 additions). 2006.
- Oksanen, J., et al., ... Wagner, H.(2016). vegan: Community Ecology Package Software.
- Salako V, Adebanji A, Kakaï RG. On the empirical performance of non-metric multidimensional scaling in vegetation studies. Int J Appl Math Stat. 2013; 36:54–67.
- Etongo D, et al. Assessing use-values and relative importance of trees for livelihood values and their potentials for environmental protection in Southern Burkina Faso. Environ Dev Sustain. 2017;19(4):1141–66.
- Phillips O, Gentry AH. The useful plants of Tambopata, Peru: I. Statistical hypotheses tests with a new quantitative technique. Econ Bot. 1993;47(1): 15–32.
- Team, R.C., R: A Language and Environment for Statistical Computing. Vienna, Austria: R Foundation for Statistical Computing; 2014. R Foundation for Statistical Computing 2016.
- Khan SW, Khatoon S. Ethno botanical studies on useful trees and shrubs of Haramosh and Bugrote valleys in Gilgit Nothern areas of Pakistan. Pak J Bot. 2007;39(3):699–710.
- Abid R, Ather A. Receptacle micro-characters and their taxonomic significance for the Tribe Gnaphalieae (Asteraceae) From Pakistan And Kashmir. Int J Biol Biotech. 2016;13(2):183–191.
- Dar GH, Nordenstam B. Asteraceae in the Flora of Sind Valley, Kashmir Himalaya, India. Nelumbo. 2014;56:14–88.
- Moerman DE. Symbols and selectivity: a statistical analysis of native American medical ethnobotany. J Ethnopharmacol. 1979;1(2):111–9.
- 52. Moerman DE. An analysis of the food plants and drug plants of native North America. J Ethnopharmacol. 1996;52(1):1–22.
- Mesfin F, Demissew S, Teklehaymanot T. An ethnobotanical study of plants used by people in Zegie Peninsula, Northwestern Ethiopia. J Ethnobiol Ethnomed. 2009;5:28.
- 54. Bhattarai S, et al. The use of medicinal plants in the trans-Himalayan arid zone of mustang district, Nepal. J Ethnobiol Ethnomed. 2010;6(1):1.
- 55. Heinrich M, et al. Medicinal plants in Mexico: healers' consensus and cultural importance. Soc Sci Med. 1998;47(11):1859–71.
- Addo-Fordjour P, et al. Liana species richness, abundance and relationship with trees in the Bobiri forest reserve, Ghana: impact of management systems. For Ecol Manag. 2009;257(8):1822–8.
- 57. Ijaz F, et al. Ethno medicinal study upon folk recipes against various human diseases in Sarban Hills, Abbottabad, Pakistan. World J Zool. 2015;10(1):41–6.
- Uprety Y, et al. Indigenous use and bio-efficacy of medicinal plants in the Rasuwa District, Central Nepal. J Ethnobiol Ethnomed. 2010;6(1):1.
- Giday M, et al. Medicinal plants of the Shinasha, Agew-awi and Amhara peoples in northwest Ethiopia. J Ethnopharmacol. 2007;110(3):516–25.
- Gazzaneo LRS, De Lucena RFP, de Albuquerque PU. Knowledge and use of medicinal plants by local specialists in an region of Atlantic Forest in the state of Pernambuco (northeastern Brazil). J Ethnobiol Ethnomed. 2005;1(1):1.
- 61. Lulekal E, et al. Ethnomedicinal study of plants used for human ailments in Ankober District, north Shewa zone, Amhara region, Ethiopia. J Ethnobiol Ethnomed. 2013;9(1):1.
- Giday M, et al. Medicinal plant knowledge of the bench ethnic group of Ethiopia: an ethnobotanical investigation. J Ethnobiol Ethnomed. 2009;5(1):1.
- de Albuquerque UP. Re-examining hypotheses concerning the use and knowledge of medicinal plants: a study in the Caatinga vegetation of NE Brazil. J Ethnobiol Ethnomed. 2006;2(1):30.
- Voeks RA. Disturbance pharmacopoeias: medicine and myth from the humid tropics. Ann Assoc Am Geogr. 2004;94(4):868–88.
- Souto T, Ticktin T. Understanding interrelationships among predictors (age, gender, and origin) of local ecological Knowledge1. Econ Bot. 2012;66(2):149–64.

- 66. Begossi A, Hanazaki N, Tamashiro JY. Medicinal plants in the Atlantic Forest (Brazil): knowledge, use, and conservation. Hum Ecol. 2002;30(3):281–99.
- 67. Ayantunde AA, et al. Botanical knowledge and its differentiation by age, gender and ethnicity in southwestern Niger. Hum Ecol. 2008;36(6):881–9.
- Lykke A, Kristensen M, Ganaba S. Valuation of local use and dynamics of 56 woody species in the Sahel. Biodivers Conserv. 2004;13(10):1961–90.
- Shah GM, Jamal Z, Hussain M. Phytotherapy among the rural women of district Abbotabad. Pak J Bot. 2013;45:253–61.
- Shah NA, Khan MR, Nadhman A. Antileishmanial, toxicity, and phytochemical evaluation of medicinal plants collected from Pakistan. Biomed Res Int. 2014;2014
- Tuttolomondo T, et al. Ethnobotanical investigation on wild medicinal plants in the Monti Sicani Regional Park (Sicily, Italy). J Ethnopharmacol. 2014;153(3):568–86.
- 72. Okoegwale E, Omefezi J. Some herbal preparations among the people of Isoko clan of Delta state, Nigeria. J Appl Sci. 2001;4:2350–71.
- Ahmad M, et al. An ethnobotanical study of medicinal plants in high mountainous region of Chail valley (District Swat-Pakistan). J Ethnobiol Ethnomed. 2014;10(1):1.
- Bano A, et al. Quantitative ethnomedicinal study of plants used in the skardu valley at high altitude of Karakoram-Himalayan range, Pakistan. J Ethnobiol Ethnomed. 2014;10(1):1.
- 75. Srithi K, et al. Medicinal plant knowledge and its erosion among the Mien (Yao) in northern Thailand. J Ethnopharmacol. 2009;123(2):335–42.
- 76. Moore PD. Trials in bad taste. Nature. 1994;372(6505):410-1.
- 77. Mahmood A, et al. Ethnobotanical survey of plants from Neelum, Azad Jammu and Kashmir, Pakistan. Pak J Bot. 2011;43:105–10.
- Ishtiaq M, Maqbool M, Hussain T. Interrelationship of cultural diversity and biodiversity and its impact on conservation. Pak J Botany. 2012;44:245–56.
- 79. Ahmad KS, et al. Floristic diversity and ethnobotany of Senhsa, District Kotli, Azad Jammu and Kashmir (Pakistan). Pak J Bot. 2012;44:195–201.
- Ahmad KS, Habib S. Indigenous knowledge of some medicinal plants of Himalaya region, Dawarian Village, Neelum Valley, Azad Jammu and Kashmir, Pakistan. Universal J Plant Sci. 2014;2(2):40–7.
- Amjad MS, Arshad M, Qureshi R. Ethnobotanical inventory and folk uses of indigenous plants from Pir Nasoora National Park, Azad Jammu and Kashmir. Asian Pacific J Tropical Biomed. 2015;5(3):234–41.
- Bellik Y, et al. Molecular mechanism underlying anti-inflammatory and antiallergic activities of phytochemicals: an update. Molecules. 2012;18(1):322–53.
- Edeoga H, Eriata D. Alkaloid, tannin and saponin contents of some Nigeria medicinal plants. J Med Aromatic Plant Sci. 2001;23:344–9.
- Okwu D. Phytochemicals and vitamin content of indigenous spices of south eastern Nigeria. J Sustain Agric Environ. 2004;6(1):30–7.
- Bonet M, Valles J. Pharmaceutical ethnobotany in the Montseny biosphere reserve (Catalonia, Iberian Peninsula). General results and new or rarely reported medicinal plants. J Pharm Pharmacol. 2003;55(2):259–70.
- de Albuquerque UP, de Oliveira RF. Is the use-impact on native caatinga species in Brazil reduced by the high species richness of medicinal plants? J Ethnopharmacol. 2007;113(1):156–70.
- Nascimento, A.L.B., et al., Utilitarian redundancy: conceptualization and potential applications in ethnobiological research, in Evolutionary ethnobiology. Switzerland: Springer International Publishing; 2015. p. 121–130.
- Ullah S, et al. Ethnomedicinal plant use value in the Lakki Marwat District of Pakistan. J Ethnopharmacol. 2014;158:412–22.
- Bhatt ID, et al. Characterization of essential oil composition, phenolic content, and antioxidant properties in wild and planted individuals of Valeriana jatamansi Jones. Sci Hortic. 2012;136:61–8.
- 90. Dua V, et al. Insecticidal activity of Valeriana jatamansi (Valerianaceae) against mosquitoes. J Am Mosq Control Assoc. 2008;24(2):315–8.
- 91. Prakash V. Indian Valerianaceae: a monograph on medicinally important family. India: Scientific Publishers; 1999.
- 92. Zeb A, et al. Anti-nociceptive activity of ethnomedicinally important analgesic plant Isodon rugosus wall. ex Benth: mechanistic study and identifications of bioactive compounds. Front Pharmacol 2016;7:1–10
- Zeb A, et al. Phytochemical and toxicological investigations of crude methanolic extracts, subsequent fractions and crude saponins of Isodon rugosus. Biol Res. 2014;47(1):57.
- Kalaivani T, Mathew L. Free radical scavenging activity from leaves of Acacia nilotica (L) wild. ex Delile, an Indian medicinal tree. Food Chem Toxicol. 2010;48(1):298–305.

- Sharifi N, et al. Discovery of new angiotensin converting enzyme (ACE) inhibitors from medicinal plants to treat hypertension using an in vitro assay. DARU J Pharm Sci. 2013;21(1):74.
- 96. Gerçel HF. Bio-oil production from Onopordum acanthium L. by slow pyrolysis. J Anal Appl Pyrolysis. 2011;92(1):233–8.
- 97. Ambasta S. The useful plants of India. New Delhi: CSIR; 1986.
- Sultana B, Anwar F, Przybylski R. Antioxidant activity of phenolic components present in barks of Azadirachta indica, Terminalia arjuna, Acacia nilotica, and Eugenia jambolana Lam. Trees. Food Chem. 2007;104(3):1106–14.
- Verma G, et al. Anti-malarial activity of Holarrhena antidysenterica and Viola canescens, plants traditionally used against malaria in the Garhwal region of north-west Himalaya. Malar J. 2011;10(1):20.
- Agyepong IA. Malaria: ethnomedical perceptions and practice in an Adangbe farming community and implications for control. Soc Sci Med. 1992;35(2):131–7.
- Berkes F, Colding J, Folke C. Rediscovery of traditional ecological knowledge as adaptive management. Ecol Appl. 2000;10(5):1251–62.
- Deshpande S, Kadam D. Phytochemical analysis and antibacterial activity of Acacia nilotica against Streptococcus mutans. Phytochem Anal. 2013;15:0.69.
- 103. Souza T, et al. Phytochemical screening of Achillea Millefolium harvested at Araraquara–SP. Rev Bras Plant Med Botucatu. 2006;8:151–4.
- Pan Y, et al. In vitro modulatory effects of Andrographis paniculata, Centella asiatica and Orthosiphon stamineus on cytochrome P450 2C19 (CYP2C19). J Ethnopharmacol. 2011;133(2):881–7.
- 105. Khan SU, et al. Heavy metals content, phytochemical composition, antimicrobial and insecticidal evaluation of Elaeagnus angustifolia. Toxicol Ind Health. 2016;32(1):154–61.
- 106. Azimova S. Occurrence of Phytoecdysteroids in plant species. Phytochemistry. 1971;10:2225.
- Ahmed A, et al. Efficacy of Adiantum capillus veneris Linn in chemically induced urolithiasis in rats. J Ethnopharmacol. 2013;146(1):411–6.
- Ganie SA, et al. In vitro antioxidant and cytotoxic activities of Arnebia benthamii (Wall ex. G. Don): a critically endangered medicinal plant of Kashmir valley. Oxidative Med Cell Longev. 2014;2014.
- 109. Dhale, D., Phytochemical screening and antimicrobial activity of *Bauhinia* variegata Linn. J Ecobiotechnol. 2011;3(9):4–7.
- Bhardwaj D, Kaushik N. Phytochemical and pharmacological studies in genus Berberis. Phytochem Rev. 2012;11(4):523–42.
- Gupta AK, Dey BK. Phytochemical screening and biological evaluation of different parts of plant Bergenia Ciliata. J Pharmacognosy and Phytochem. 2014;3(4):220–4.
- 112. ElSohly MA, Slade D. Chemical constituents of marijuana: the complex mixture of natural cannabinoids. Life Sci. 2005;78(5):539–48.
- 113. Sahreen S, et al. Effect of Carissa opaca leaves extract on lipid peroxidation, antioxidant activity and reproductive hormones in male rats. Lipids Health Dis. 2013;12(1):1.
- Inoue K, et al. A secoiridoid glucoside of Jasminum humile var. revolutum. Phytochemistry. 1982;21(2):359–61.
- Mehmood N, et al. Antioxidant, antimicrobial and phytochemical analysis of Cichorium Intybus seeds extract and various organic fractions. Iranian J Pharm Res. 2012;11(4):1145–51.
- 116. Rauf A, et al. Phosphodiesterase-1 inhibitory activity of two flavonoids isolated from Pistacia Integerrima JL Stewart Galls. Evid Based Complement Alternat Med. 2015;2015
- Asaolu M, Oyeyemi O, Olanlokun J. Chemical compositions, phytochemical constituents and in vitro biological activity of various extracts of Cymbopogon citratus. Pak J Nutr. 2009;8(12):1920–2.
- Sharma RK, et al. Antioxidant activities and phenolic contents of the aqueous extracts of some Indian medicinal plants. J Med Plants Res. 2009; 3(11):944–8.
- Ahmad MS, et al. Phytochemical analysis and biological activities of Diospyros lotus L. fruit extracts. Int J Pharm Chem. 2014;4(4):155–9.
- 120. Cui JF, et al. Analysis of alkaloids in chinese ephedra species by gas chromatographic methods. Phytochem Anal. 1991;2(3):116–9.
- 121. Saleem U, et al. Physicochemical and phytochemical analysis of *Euphorbia helioscopia* (*L*). Pak J Pharm Sci. 2014;27(3):577–585.
- Sharma SK, Singh J, Singh S. Pharmacognostical and phytochemical investigation of euphorbia prostrata ait. Int J Pharm Sci Res. 2012;3(4):1043.
- 123. Khalik SA, et al. Triterpenoid saponins from Fagonia cretica. Phytochemistry. 2000;54(8):853–9.

- 124. Iwashina T. Flavonoid properties of five families newly incorporated into the order Caryophyllales. Bull Natl Mus Nat Sci. 2013;39:25–51.
- 125. Bousetla A, et al. Phytochemical study of Algerian Foeniculum vulgare mill (Apiaceae). Pharm Lett. 2013;5(6):9–11.
- 126. Najda, A, et al. Comparative analysis of secondary metabolites contents in *Fragaria vesca L*. fruits. Ann Agric Environ Med. 2014;21(2):339–343.
- 127. Wani BA, Ramamoorthy D, Ganai BA. Preliminary phytochemical screening and evaluation of analgesic activity of methanolic extract of roots of Gentiana kurroo Royle in experimental animal models. Int J Pharm Pharm Sci. 2011;3(4):164–6.
- 128. Ismail M, et al. Chemical constituents and antioxidant activity of geranium wallichianum. Rec Nat Prod. 2009;3(4):193–7.
- 129. Mir MA, Angmo S, Ahmad B. Comparative phytochemical screening for the qualitative and quantitative analysis of phytochemicals of Gerbera Viridifolia, Gerbera Jamesonii. Indo Am J Pharmaceutical Res. 2014;4(8):3462–7.
- Shahani S, et al. Anti-helicobacter pylori activity of the methanolic extract of Geum Iranicum and its main compounds. Zeitschrift für Naturforschung C. 2012;67(3–4):172–80.
- 131. Kamal Z, et al. Anticholinesterse and antioxidant investigations of crude extracts, subsequent fractions, saponins and flavonoids of atriplex laciniata L.: potential effectiveness in Alzheimer's and other neurological disorders. Biol Res. 2015;48(1):1.
- 132. Jha DK, et al. Detection and confirmation of alkaloids in leaves of Justicia adhatoda and bioinformatics approach to elicit its anti-tuberculosis activity. Appl Biochem Biotechnol. 2012;168(5):980–90.
- 133. Xi Z, et al. Anti-complementary activity of flavonoids from Gnaphalium affine D. Don. Food Chemistry. 2012;130(1):165–70.
- 134. Sailor Girish U, et al. Research Paper Pharmacognostical and Preliminary Phytochemical Investigation of Leucas cephalotes (Roth) Spreng. Int J Pharmaceutical Res. 2010:2(1).
- 135. Mojab F, et al. Phytochemical screening of some species of Iranian plants. Iranian J Pharmaceutical Res. 2010:77–82.
- 136. Malik F, et al. Phyto-chemical analysis, anti-allergic and anti-inflammatory activity of Mentha Arvensis in animals. Afr J Pharm Pharmacol. 2012;6:613–9.
- 137. Riahi L, et al. Phytochemistry, antioxidant and antimicrobial activities of the essential oils of Mentha rotundifolia L. in Tunisia. Ind Crop Prod. 2013;49:883–9.
- 138. Naik R, et al. Bioactive benzofuran derivatives: moracins A–Z in medicinal chemistry. Eur J Med Chem. 2015;90:379–93.
- 139. Liu C, et al. Artemisia Judaica L: micropropagation and antioxidant activity. J Biotechnol. 2004;110(1):63–71.
- 140. Bhuvaneshwari L, et al. Phytochemical analysis & antibacterial activity of Nerium Oleander. Anc Sci Life. 2007;26(4):24.
- 141. Akinmoladun AC, et al. Phytochemical constituent and antioxidant activity of extract from the leaves of Ocimum gratissimum. Sci Res Essay. 2007;2(5): 163–6.
- 142. Averett JE, Huang S, Wagner WL. Flavonoid analysis of *Oenothera speciosa* (*Onagraceae*). Southwest Nat, 1987: p. 117–120.
- Chebbi Mahjoub, R., et al., Chloroformic and methanolic extracts of Olea europaea L. leaves present anti-inflammatory and analgesic activities. ISRN Pharmacol. 2011;2011:1–5.
- 144. Formisano C, et al. Phytochemical profile and apoptotic activity of. Planta Med. 2012;78:1651–60.
- 145. Joy P, et al. Medicinal plants. Tropical Horticulture. 1998;2:449-632.
- Raghavendra M, Satish S, Raveesha K. Phytochemical analysis and antibacterial activity of Oxalis corniculata; a known medicinal plant. Myscience. 2006;1(1):72–8.
- Uddin G, Sadat A, Siddiqui BS. Phytochemical screening, in vitro antioxidant and antimicrobial activities of the crude fractions of Paeonia emodi wall. Ex Royle. Middle-East J Sci Res. 2013;17(3):367–73.
- 148. Khan RA, et al. Phytochemical, antioxidant and cytotoxic activities of Periploca aphyla and Mentha Longifolia, selected medicinal plants of District Bannu, Pakistan. Afr J Pharm Pharmacol. 2012;6(45):3130–5.
- 149. Bottini AT, et al. Oxiranylphenyl esters from Pimpinella Diversifolia. Phytochemistry. 1985;25(1):207–11.
- Egharevba HO, et al. Phytochemical analysis and antimicrobial activity of Punica granatum L.(fruit bark and leaves). New York Sci J. 2010;3(3):91–8.
- Okuda T, Ito H. Tannins of constant structure in medicinal and food plants—hydrolyzable tannins and polyphenols related to tannins. Molecules. 2011;16(3):2191–217.

- 152. Kumar MH, Spandana M. Qualitative and quantitative study of anthraquinone derivatives in the root extract of Rheum australe of Nepal (syn. Rheum emodi) by HPLC. J Pharmacogn Phytochem. 2013:2(4).
- Lee J, Dossett M, Finn CE. Rubus fruit phenolic research: the good, the bad, and the confusing. Food Chem. 2012;130(4):785–96.
- 154. Ali MS, et al. In vitro antioxidant, cytotoxic, thrombolytic activities and phytochemical evaluation of methanol extract of the a. philippense L. leaves. Asian Pacific J Tropical Biomed. 2013;3(6):464–9.
- Djaafar Z, Ridha OM. Phytochemical study of selected medicinal plant, solanum Nigrum, the Algerian Desert. Int Letters Chem Physics and Astronomy. 2014;1:25.
- 156. Nawaz H, et al. Isolation and spectral assignments of lipoxygenase inhibiting triterpene from solanum surrattense. Asian J Chem. 2014;26(4):1091.
- 157. Aiyegoro OA, Okoh AI. Preliminary phytochemical screening and in vitro antioxidant activities of the aqueous extract of Helichrysum longifolium DC. BMC Complement Altern Med. 2010;10(1):21.
- 158. Brahmachari G, et al. Swertia (Gentianaceae): chemical and pharmacological aspects. Chem Biodivers. 2004;1(11):1627–51.
- 159. Vázquez AM, et al. Phytochemistry of Tagetes minuta L.(Asteraceae) from Córdoba, Argentina: comparative study between essential oil and HS-SPME analyses. Bol Latinoamer Caribe Plant Med Aromat. 2011;10:351–62.
- Abukakar M, Ukwuani A, Shehu R. Phytochemical screening and antibacterial activity of Tamarindus indica pulp extract. Asian J Biochem. 2008;3(2):134–8.
- Schütz K, Carle R, Schieber A. Taraxacum—a review on its phytochemical and pharmacological profile. J Ethnopharmacol. 2006;107(3):313–23.
- Perianayagam JB, Sharma S, Pillai K. Anti-inflammatory activity of Trichodesma Indicum root extract in experimental animals. J Ethnopharmacol. 2006;104(3):410–4.
- 163. Ponce MA, et al. Flavonoids from shoots and roots of Trifolium repens (white clover) grown in presence or absence of the arbuscular mycorrhizal fungus Glomus intraradices. Phytochemistry. 2004;65(13):1925–30.
- Gränicher F, Christen P, Kapetanidis I. Essential oils from normal and hairy roots of Valeriana officinalis var. sambucifolia. Phytochemistry. 1995;40(5):1421–4.
- Warashina T, Miyase T, Ueno A. Phenylethanoid and lignan glycosides from Verbascum thapsus. Phytochemistry. 1992;31(3):961–5.
- Rehecho S, et al. Chemical composition, mineral content and antioxidant activity of Verbena officinalis L. LWT-Food Sci Technol. 2011;44(4):875–82.
- 167. Herrmann A, et al. The alpine violet, Viola biflora, is a rich source of cyclotides with potent cytotoxicity. Phytochemistry. 2008;69(4):939–52.
- Kammerer D, et al. Polyphenol screening of pomace from red and white grape varieties (Vitis Vinifera L.) by HPLC-DAD-MS/MS. J Agric Food Chem. 2004;52(14):4360–7.
- Singh TP, Singh OM. Phytochemical and pharmacological profile of Zanthoxylum Armatum DC.—an overview. Indian J Nat Prod Resour. 2011; 2(3):275–85.
- 170. Kaleem WA, et al. Pharmacological and phytochemical studies of genus Zizyphus. Middle-East J Sci Res. 2014;21(8):1243–63.

## Submit your next manuscript to BioMed Central and we will help you at every step:

- We accept pre-submission inquiries
- Our selector tool helps you to find the most relevant journal
- We provide round the clock customer support
- Convenient online submission
- Thorough peer review
- Inclusion in PubMed and all major indexing services
- Maximum visibility for your research

Submit your manuscript at www.biomedcentral.com/submit

